Panasonic ENERGY



Ni-MH

Technical Handbook

Industrial Batteries for Professionals

INDEX

CHAPTER	PAGE
Index	3
Company	4 - 5
Marketing service tools	6 – 7
Precautions for Designing Devices with Ni-MH Batteries	8 – 10
Charging	8
Discharging	8
Storage	8
Service life of batteries	9
Design of products which use batteries	9
Prohibited items regarding the battery handling	9
Other precautions	10
Final point to keep in mind	10
Standards section	11
Ni-MH batteries	12 – 17
Overview	13
Construction	13
Applications	13
Structure of Ni-MH batteries	14
The principle of electrochemical reaction involved in Ni-MH batteries	14
Features	15
Five main characteristics	16
Ni-MH technologies	18 – 19
Charge methods for Ni-MH batteries	20 – 21
Charge methods	20
Ni-MH high-temperature series recommended charge for back-up applications	21
Battery selection	21
Ni-MH Line-up	22
Battery index / Individual data sheets	23 - 58
Glossary of Terms for Ni-MH Batteries	59 – 60
Contact	62

ONE OF THE WORLD'S LARGEST BATTERY MANUFACTURERS



Our Mission

Achieving a society in which the pursuit of happiness and a sustainable environment are harmonized free of conflict.

Panasonic ENERGY

Our Vision

Energy that changes the future.

Our Will

Doing what humankind requires.

CEO's Message

The Panasonic Energy Co., Ltd. is globally active in our dry battery business that supports everyday convenience and comfort, as well as our B2B business such as industrial batteries and automotive batteries that support social infrastructure across a broad area.

For over 100 years we have been focusing on building a better world through electricity, providing solutions with our energy business centered on batteries to the social challenges of lifestyles in each era. Earnestly seeking to come to grips with the environmental issues confronting the world now and in the future, our quest continues under our mission of achieving a sustainable society harmonizing enriched lifestyles with the environment.

With this aim in mind, we are expanding our business rapidly and flexibly to adapt to the increasing complexity and diversity of this age of change, based on our

reservoir of technology development capabilities and high product quality. Buoyed by the powerful determination that we are donig what humankind requires to humanity to change the future, we are concentrating all our might to further evolve our technology, going beyond the standard concept of batteries to create a completely new type of value.

Business Details

Our business scope covers dry batteries supporting convenient, comfortable daily lives, as well as batteries supporting a broad range of social infrastructure and the automotive industry, including EVs. Our mission is to contribute to realizing sustainable societies harmonizing enriched lifestyles with care for the environment.

Sustainability



Environmental Management



Chemical Substances



Global Warming



Resource Recycling



Environmen



Environmental Performance

YOUR TOOLS TO FIND

At Panasonic Batteries we offer diverse services intended to make the customer's life easier. Find the right pictures and media files in our Mediapool, gain insight into battery technology in our manuals and white papers and be entertained by watching amazing videos at our YouTube Channel. Test our services!

New Mediapool

A media library, just as users expect it.

Extended content, additional functionalities - and as intuitive as never before: Panasonic Industry launches its new online library Mediapool - still for free and without registration.

For everyone being interested, buying, distributing or prototyping with products from one of the world's leading technology companies, Panasonic Industry's online library Mediapool has become a reliable address during the last years.

Now, the company has reworked the Mediapool from scratch in many regards: In addition to an ever growing set of images, videos, comprehensive datasheets, specific product brochures and catalogs, the library now also comprises detailed whitepapers or concise fighting cards. Furthermore, all those assets will be extended step by step to an ever wider field of industries, product groups or application purposes.

Next to the new and dynamic design - now containing teasers for immediately discovering new or relevant content – the entire navigation has been restructured and guarantees a straight, easy and intuitive user experience.

Any matching search result in the preview can be immediately downloaded via shopping cart - just as it is common practice in ordinary online stores.

Additionally, things have been made even easier: If required, a media asset's URL now can be simply copied and shared.

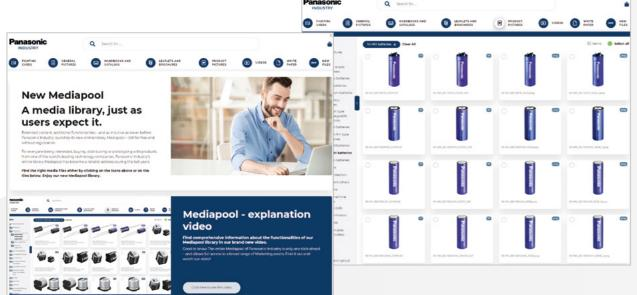
Get a first idea of how to use the new Mediapool with our brief introduction video and download every file

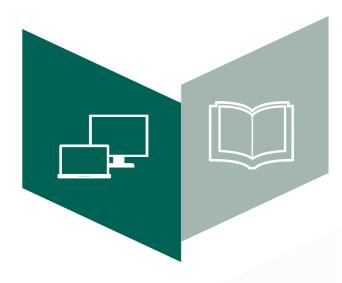
Watch introduction



Use Mediapool directly







Manuals

Our range of digital tools to help you in your daily work are complemented by our 'classics' on paper: the Short Form Catalog and the technical manuals on the various battery product groups. These remain popular with customers as valuable reference aids.




White Paper

Our white papers give developers and technical professionals the opportunity to leverage the expertise of our specialists for their own projects. We have been manufacturing batteries for a number of decades, and over this time have accumulated considerable knowledge and experience that we wish to share.

YouTube Channel

Please find a comprehensive selection of Panasonic battery videos at our YouTube channel. You can discover videos about the inner structure of our different battery chemistries, a couple of application videos and films which explain why batteries sometimes help to save human lives and sharks' lives as well. Are you getting curious? Please follow the QR code to our batteries video world!



CHARGING

Charging temperature

Charge batteries within an ambient temperature range of 0°C to 45°C. Ambient temperature during charging affects charging efficiency. As charging efficiency is best within a temperature range of 10°C to 30°C, whenever possible place the charger (battery pack) in a location within this temperature range.

At temperatures below 0°C the gas absorption reaction is not adequate, causing gas pressure inside the battery to rise, which can activate the safety vent and lead to leakage of Alkaline gas and deterioration in battery performance.

Charging efficiency drops at temperatures above 40°C. This can disrupt full charging and lead to deterioration in performance and battery leakage.

Parallel charging of batteries

Sufficient care must be taken during the design of the charger when charging batteries connected in parallel. Consult Panasonic when parallel charging is required.

Reverse charging

Never attempt reverse charging. Charging with polarity reversed can cause a reversal in battery polarity causing gas pressure inside the battery to rise, which can activate the safety vent, lead to Alkaline electrolyte leakage, rapid deterioration in battery performance, battery swelling or STORAGE battery rupture.

Overcharging

Avoid overcharging. Repeated overcharging can lead to deterioration in battery performance. ('Overcharging' means charging a battery when it is already fully charged.)

Rapid charging

To charge batteries rapidly, use the specified charger (or charging method recommended by Panasonic) and follow the correct procedures.

Trickle charging (continuous charging)

Trickle charging cannot be used with Ni-MH batteries, except specific high temperature batteries (please contact Panasonic to get more information). However, after applying a refresh charge using a rapid charge, use a trickle charge of 0.033lt to 0.05lt. Also, to avoid overcharging with trickle charge, which could damage the cell characteristics, a timer measuring the total charge time should be used.

During charging and discharging, 'lt' is a value indicating current and expressed as a multiple of nominal capacity. The current are expressed as multiples of It A. where It $A = C_{\epsilon} Ah/1h$. For example, for a 1,500mAh battery of 0.033lt, this value is equal to 1/30 x 1,500, or roughly 50mA.

DISCHARGING

Discharge temperature

Discharge batteries within an ambient temperature range of -10°C to 60°C.

Discharge current level (i. e. the current at which a battery is discharged) affects discharging efficiency. Discharging efficiency is good within a current range of 0.1lt to 2lt.

Discharge capacity drops at temperatures below -10°C or above 45°C. Such decreases in discharge capacity can lead to deterioration in battery performance.

Overdischarge (deep discharge)

Since overdischarging (deep discharge) damages the battery characteristics, do not forget to turn off the switch when discharging, and do not leave the battery connected to the equipment for long periods of time. Also, avoid shipping the battery installed in the equipment.

High-current discharging

As high-current discharging can lead to heat generation and decreased discharging efficiency, consult Panasonic before attempting continuous discharging or pulse discharging at currents larger than 2lt.

Storage temperature and humidity (short-term)

Store batteries in a dry location with low humidity, no corrosive gases, and at a temperature range of -20°C to 45°C. Storing batteries in a location where humidity is extremely high or where temperatures fall below -20°C or rise above +45°C can lead to the rusting of metallic parts and battery leakage due to expansion or contraction in parts composed of organic materials.

Long-term storage (1 year, -20°C to 35°C)

Because long-term storage can accelerate battery selfdischarge and lead to the deactivation of reactants, locations where the temperature ranges between 10°C and 30°C are suitable for long-term storage.

When charging for the first time after long-term storage, deactivation of reactants may lead to increased battery voltage and decreased battery capacity. Restore such batteries to original performance by repeating several cycles of charging and discharging.

When storing batteries for more than 1 year, charge at least once a year to prevent leakage and deterioration in performance due to self-discharging.

SERVICE LIFE OF BATTERIES

Cvcle life

Batteries used under proper conditions of charging and discharging can be used 500 cycles or more. Significantly reduced service time in spite of proper charging means that the life of the battery has been exceeded.

Also, at the end of service life, an increase in internal resistance, or an internal short-circuit failure may occur. Chargers and charging circuits should therefore be designed to ensure safety in the event of heat generated upon battery failure at the end of service life.

Service life with long-term use

Because batteries are chemical products involving internal chemical reactions, performance deteriorates not only with use but also during prolonged storage.

Normally, a battery will last 2 years (or 500 cycles) if used under proper conditions and not overcharged or overdischarged. However, failure to satisfy conditions concerning charging, discharging, temperature and other factors during actual use can lead to shortened life (or cycle life) damage to products and deterioration in performance due to leakage and shortened service life.

DESIGN OF PRODUCTS WHICH USE BATTERIES

Connecting batteries and products

Never solder a lead wire and other connecting materials directly to the battery, as doing so will damage the battery's internal safety vent, separator, and other parts made of organic materials. To connect a battery to a product, spot-weld a tab made of Nickel or Nickel-plated steel to the battery's terminal strip, then solder a lead wire to the tab. Perform soldering in as short a time as possible. Use caution in applying pressure to the terminals in cases where the battery pack can be separated from the equipment.

Material for terminals in products using the batteries

Because small amounts of Alkaline electrolyte can leak from the battery seal during extended use or when the safety vent is activated during improper use, a highly Alkaline-resistant material should be used for a product's contact terminals in order to avoid problems due to corrosion.

High Alkaline-resistant metals	Low Alkaline-resistant metals
Nickel, stainless steel, Nickel- plated steel, etc.	Tin, Aluminum, Zinc, Copper, Brass, etc.

(Note that stainless steel generally results in higher contact resistance.)

Temperature related position of batteries in products

Excessively high temperatures (i.e. higher than 45°C) can cause Alkaline electrolyte to leak from the battery, thus damaging the product and shorten battery life by causing deterioration in the separator or other battery parts. Install batteries far from heat-generating parts of the product. The best battery position is in a battery compartment that is composed of an Alkaline-resistant material which isolates the batteries from the product's circuitry. This prevents damage that may be caused by a slight leakage of Alkaline electrolyte from the battery.

Discharge end voltage

The discharge end voltage is determined by the formula given below. Please set the end voltage of each battery at 1.1 volts or less.

Number of batteries arranged serially	
1 to 6	(Number of batteries x 1.0) V
7 to 12	([Number of batteries - 1] x 1.2) V

Overdischarge (deep discharge) prevention

Overdischarging (deep discharging) or reverse charging damages the battery characteristics. In order to prevent damage associated with forgetting to turn off the switch or leaving the battery in the equipment for extended periods, preventative options should be incorporated in the equipment. At the same time, it is recommended that leakage current is minimised. Also, the battery should not be shipped inside the equipment.

PROHIBITED ITEMS REGARDING THE BATTERY HANDLING

Panasonic assumes no responsibility for problems resulting from batteries handled in the following manner.

Never disassemble a battery, as the electrolyte inside is strong Alkaline and can damage skin and clothes.

Short-circuiting

Never attempt to short-circuit a battery. Doing so can damage the product and generate heat that can cause

STANDARD SECTION

Throwing batteries into a fire or water

Disposing of a battery in fire can cause the battery to rupture. Also avoid placing batteries in water, as this causes batteries to cease to function.

Soldering

Never solder anything directly to a battery. This can destroy the safety features of the battery by damaging the safety vent inside the cap.

Inserting the batteries with their polarities reversed

Never insert a battery with the positive and negative poles reversed as this can cause the battery to swell or rupture.

Overcharging at high currents and reverse charging

Never reverse charge or overcharge with high currents (i.e. higher than rated). Doing so causes rapid gas generation and increased gas pressure, thus causing batteries to swell or rupture.

Charging with an unspecified charger or specified charger that has been modified can cause batteries to swell or rupture. Be sure to indicate this safety warning clearly in all operating instructions as a handling restriction for ensuring safety.

Installation in equipment

(with an airtight battery compartment)

Always avoid designing airtight battery compartments. In some cases, gases (oxygen, hydrogen) may be given off, and there is a danger of the batteries bursting or rupturing in the presence of a source of ignition (sparks generated by a motor, switch, etc.).

Use of batteries for other purposes

Do not use a battery in an appliance or purpose for which it was not intended. Differences in specifications can damage the battery or appliance.

Short-circuiting of battery packs

Special caution is required to prevent short circuits. Care must be taken during the design of the battery pack shape to ensure batteries cannot be inserted in reverse. Also, caution must be given to certain structures or product terminal shapes which can make short-circuiting more likely.

Using old and new batteries together

Avoid using old and new batteries together. Also avoid using these batteries with ordinary dry-cell batteries, Ni-Cd batteries or with another manufacturer's batteries. Differences in various characteristic values, etc. can cause damage to batteries or the product.

OTHER PRECAUTIONS

Batteries should always be charged prior to use. Be sure to charge correctly.

FINAL POINT TO KEEP IN MIND

In order to ensure safe battery use and to prolong the battery performance, please consult Panasonic regarding charge and discharge conditions for use and product design prior to the release of a battery-operated product.

FACTORY CERTIFICATIONS

All our production sites are **ISO 9001** and **ISO 14001** certified. Panasonic Energy (Wuxi) Co., Ltd. is also certified according to **OHSAS 18001**.

PRODUCT CERTIFICATIONS

IEC 62133-1

Secondary cells and batteries containing alkaline or other non-acid electrolytes - Safety requirements for portable sealed secondary cells, and for batteries made from them, for use in portable applications - Part 1: Nickel systems.

Applicable products in this catalogue: all BK batteries. Please contact Panasonic if you require CB Test Certificates.

TRANSPORT REGULATION

UN 3496 was brought into the 55th edition of the IATA Dangerous Goods Regulations (DGR) to ensure the list of dangerous goods is "complete" and generally aligned with the UN Model Regulations. This UN Number is only used in sea transport.

Transport by air

These batteries may be shipped by air transport. The batteries are considered not restricted once the shipper complies with Special Provision A199. This may involve the freight forwarder correctly indicating the required text on the air waybill, when an air waybill is used.

The UN Number "UN 3496" is not a UN Number used in air transport and should not be used in association with the description of the goods.

We understand there is some confusion with the mention of "forbidden" against the limited quantity entry for UN 3496, but the special provision makes clear that the entry is only used in sea transport.

Special provision A199

The UN number UN 3496 is only applicable in sea transport. Nickel-metal hydride batteries or nickel-metal hydride battery-powered devices, equipment or vehicles having the potential of a dangerous evolution of heat are not subject to these Regulations provided they are prepared for transport so as to prevent: (a) a short circuit (e.g. in the case of batteries, by the effective insulation of exposed terminals; or, in the case of equipment, by disconnection of the battery and protection of exposed terminals); and (b) unintentional activation.

The words "Not Restricted" and the Special Provision number must be included in the description of the substance on the Air Waybill as required by 8.2.6, when an Air Waybill is issued.

EXPORT CONTROL

Our Ni-MH batteries are not regulated by Wassenaar Agreement / Dual Use. This is only made for Lithium Primary and Lithium-Ion batteries.

*1 The aforementioned information is subject to change without any notice.

IDEAL FOR LESS COMPLEX AND PROFESSIONAL APPLICATIONS



Suitable for nearly every application

High quality and reliability

Good balance in terms of capacity and lifetime

Excellent discharge characteristics

Scan QR code to view product series video.





OVERVIEW

More and more electric products with sophisticated functions require extremely compact and light battery solutions delivering a high level of energy density. To meet these needs Panasonic Ni-MH batteries have been developed and manufactured with Nickel hydroxide for the positive electrode and hydrogen absorbing alloys, capable of absorbing and releasing hydrogen at high-density levels, for the negative electrode. The Ni-MH battery technology is the Ni-Cd (Nickel-Cadmium) successor technology for rechargeable and portable devices. All of our Ni-MH batteries are Cadmium-free, in order not to be harmful to human beings and our environment.

CONSTRUCTION

Ni-MH batteries consist of a positive plate containing Nickel hydroxide as its principal active material, a negative plate mainly composed of hydrogen absorbing alloys, a separator made of fine fibers, an Alkaline electrolyte, a metal case and a sealing plate provided with a self-resealing safety vent. Their basic structure is identical to that of Ni-Cd batteries. With cylindrical Ni-MH batteries, the positive and negative plates are divided by the separator, wound into a coil, inserted into the case, and sealed by the sealing plate through an electrically insulated gasket, see page 14.

Panasonic expands the line of Ni-MH cells that are superior to standard Ni-MH products in applications with low-rate charge at high temperatures. Improvements were made in existing Panasonic Ni-MH cells to the negative plate alloy and

separator fiber density. A different electrolyte composition was achieved to improve performance. Superior long-life characteristics can be achieved when combined with appropriate intermittent charge control circuitry. The intermittent charge consumes 1/30th the electricity compared to trickle charge and more than doubles the expected life of the Ni-MH cells compared to Ni-Cd cells that have been trickle charged.

APPLICATIONS

Ni-MH batteries are suitable for virtually all kinds of application where it matters to reduce complexity and cost. There are seven types of Ni-MH batteries available from Panasonic, all of which deliver a good balance between capacity and battery life, with excellent discharge characteristics. As well as the standard type, Panasonic offers batteries for high ambient temperatures to 75°C (for either high discharge rate or long life), batteries for low temperatures to minus 30°C (designed for automotive application), button-top types, high rate discharge and rapid charge batteries, and infrastructure-type batteries which combine high capacity with efficiency even at low temperatures.

With high performance and reliability throughout, Panasonic Ni-MH batteries are de facto all-rounders, and the applications are correspondingly diverse: Transportation, solar energy technology, medical, household andgarden equipment, communications equipment, security equipment and automotive backup are just some of the possible applications powered by Panasonic Ni-MH batteries, see page 23 - 27.



Ni-MH BATTERIES

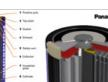
STRUCTURE OF Ni-MH BATTERIES*1

- 1 Exhaust gas hole
- 2 Safety vent
- 3 Insulation plate
- 4 Tube
- 5 Anode (hydrogen absorbing alloy)
- 6 Separator
- 7 Cathode (Nickel Hydroxide)
- 8 Negative pole (cell can)
- **9** Positive pole
- **10** Top plate
- 11 Gasket
- 12 Collector









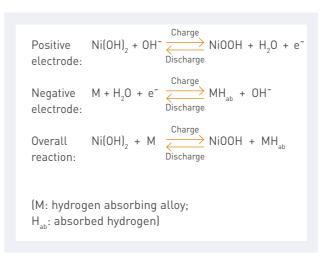
THE PRINCIPLE OF ELECTROCHEMICAL REACTION INVOLVED IN NI-MH BATTERIES

Hydrogen absorbing alloys

Hydrogen absorbing alloys have a comparatively short history which dates back about 40 years to the discovery of NiFe, MgNi and LaNi, alloys. They are capable of absorbing hydrogen equivalent to about a thousand times of their own volume, generating metal hydrides and also of releasing the hydrogen that they absorbed. These hydrogen absorbing alloys combine metal (A) whose hydrides generate heat exothermically with metal (B) whose hydrides generate heat endothermically to produce the suitable binding energy so that hydrogen can be absorbed and released at or around normal temperature and pressure levels. Depending on how metals A and B are combined, the alloys are classified into the following types: AB (TiFe, etc.), AB, (ZnMn, etc.), AB, (LaNi, etc.) and A₂B (Mg₂Ni, etc.). From the perspective of charge and discharge efficiency and durability, the field of candidate

metals suited for use as electrodes in storage batteries is now being narrowed down to AB, type alloys in which rare-earth metals, especially metals in the Lanthanum group, and Nickel serve as the host metals; and to AB, type alloys in which the Titanium and Nickel serve as the host metals.

Principle of electrochemical reaction involved in batteries Ni-MH batteries employ Nickel hydroxide for the positive electrode similar to Ni-Cd batteries. The hydrogen is stored in a hydrogen absorbing alloy for the negative electrode, and an aqueous solution consisting mainly of potassium hydroxide for the electrolyte. Their charge and discharge reactions are shown on the next pages.

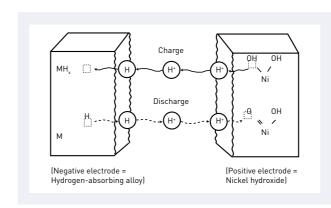


As can be seen by the overall reaction given above, the chief characteristics of the principle behind a Ni-MH battery is that hydrogen moves from the positive to the negative electrode during charge and reverse during discharge, with the electrolyte taking no part in the reaction; which means that there is no accompanying increase or decrease in the electrolyte. A model of this battery's charge and discharge mechanism is shown in the figure on the following pages. These are the useful reactions taking place at the respective boundary faces of the positive and negative electrodes, and to assist one in understanding the principle, the figure shows how the reactions proceed by the transfer of protons (H+).

The hydrogen absorbing alloy negative electrode successfully reduces the gaseous oxygen given off from the positive electrode during overcharge by sufficiently increasing the capacity of the negative electrode which is the same method employed by Ni-Cd batteries.

By keeping the battery's internal pressure constant in this manner, it is possible to seal the battery.

Schematic discharge of Ni-MH battery*1



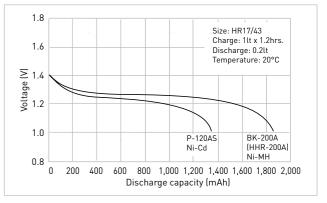
FEATURES

Similarity with Ni-Cd batteries

These batteries have similar discharge characteristics to those of Ni-Cd batteries.

Double the energy density of conventional batteries

Ni-MH batteries have approximately double the capacity compared with Panasonic's standard Ni-Cd batteries.



Cycle life performance

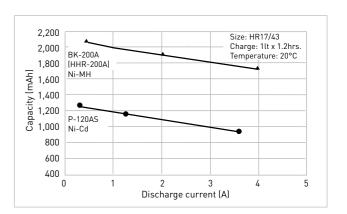
Like Ni-Cd batteries, Ni-MH batteries can be repeatedly charged and discharged for about 500 up to 1,000 cycles. Depending on the battery type even more than 1,200 cycles are available.

Rapid charge in approx. 1 hour

Ni-MH batteries can be rapidly charged in about an hour using a specially designed charger.

Excellent discharge characteristics

Since the internal resistance of Ni-MH batteries is low, continuous high-rate discharge is possible.



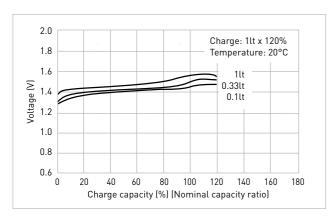
FIVE MAIN CHARACTERISTICS

As with Ni-Cd batteries, Ni-MH batteries have five main characteristics: charge, discharge, storage life, cycle life, and safety.

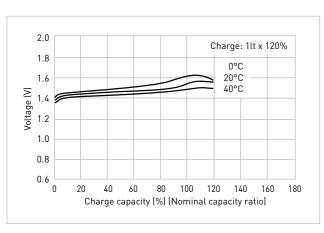
1. Charge characteristics

The charge characteristics of Ni-MH batteries are affected by current, time and temperature. The battery voltage rises when the charge current is increased or when the temperature is low. The charge efficiency differs depending on the current, time, temperature and other factors. U type has a wide temperature range. Repeated charge at high or low temperatures causes the battery performance to deteriorate. Furthermore, repeated overcharge should be avoided since it will downgrade the battery performance. Refer to the section on recommended charge methods for details on how to charge the batteries, see page 20 – 21.

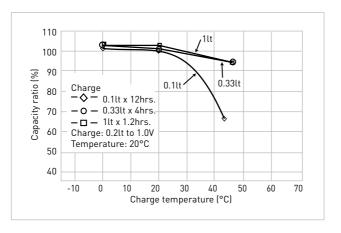
Charge characteristics



Charge temperature characteristics at 1lt charge



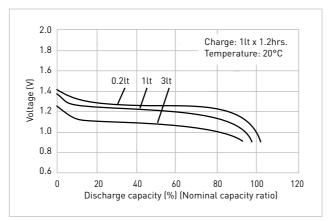
Charge temperature characteristics at various charge rates



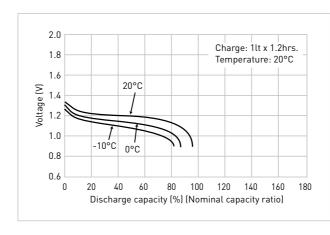
2. Discharge characteristics

The discharge characteristics of Ni-MH batteries are affected by current, temperature, etc., and the discharge voltage characteristics are flat at 1.2V, which is almost the same as for Ni-Cd batteries. The discharge voltage and discharge efficiency decrease in proportion as the current rises or the temperature drops. As with Ni-Cd batteries, repeated charge and discharge of these batteries under high discharge cut-off voltage conditions (more than 1.1V per cell) causes a drop in the discharge voltage (which is sometimes accompanied by a simultaneous drop in capacity). The discharge characteristics can be restored by charge and discharge to a discharge end voltage of down to 1.0V per cell.

Discharge characteristics



Discharge temperature characteristics at 1lt discharge

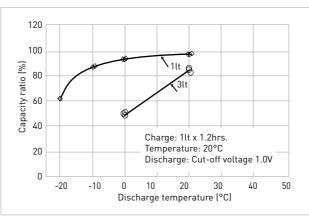


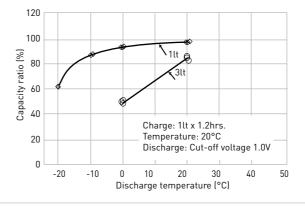
Self-discharge is affected by the temperature at which the batteries are left standing and the length of time during which they are left standing. It increases in proportion as the temperature or the shelf-standing time increases. Panasonic's Ni-MH batteries have excellent self-discharge characteristics.

4. Cycle life characteristics

The cycle life of these batteries is governed by the conditions under which they are charged and discharged, temperature and other conditions of use. Under proper conditions of use (example: IEC charge and discharge conditions), these batteries can be charged and discharged for more than 2,000 cycles.

Discharge temperature characteristics

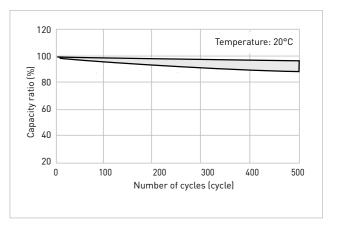




3. Storage characteristics

These characteristics include self-discharge characteristics and restoration characteristics after long-term storage. When batteries are left standing, their capacity generally drops due to self-discharge, but this is restored by charge.

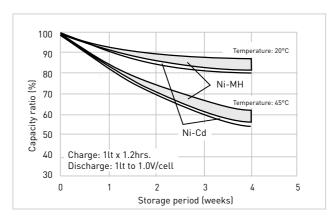
Cycle life characteristics



5. Safety

When the internal pressure of these batteries rises due to overcharge, short-circuiting, reverse charge or other abuse or misuse, the self-resealing safety vent is activated to prevent battery damage.

Self-discharge characteristics



Ni-MH TECHNOLOGIES

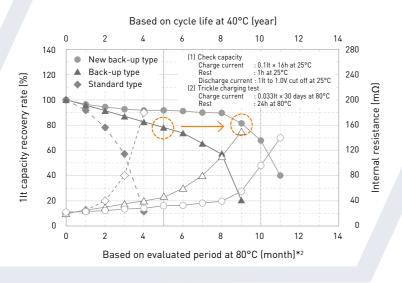
INFRASTRUCTURE LONG LIFE TYPE (E.G. BK-120AAHU)

New battery type which provides high temperature durability and long-life adapted to the IEC-U standard.

- Excellent charging and discharging performance in wide temperature conditions (-20°C to 75°C)*1
- Long-life in trickle charging (most suitable for replacing Nickel-Cadmium batteries)
- Fit well for various equipments and applications
- From AAA to F, various size line-up

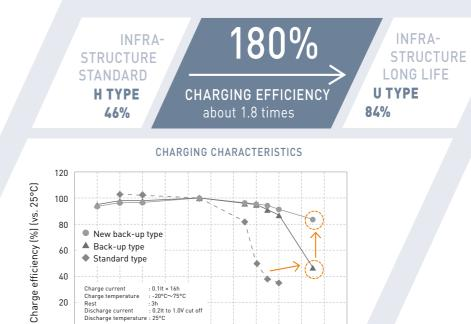


LIFE ESTIMATED BY EVALUATING ACCELERATED LIFE

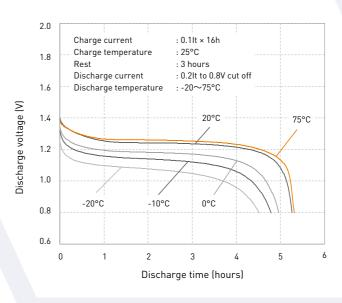


LONG-LIFE (IN TRICKLE CHARGING)

EXCELLENT CHARGING PERFORMANCE AT HIGH TEMPERATURE ENVIRONMENT UP TO 75°C



10 20 30 40 50 60 70 80



Charge temperature (°C)

TYPICAL DISCHARGE CHARACTERISTICS

-30 -20 -10 0

 $^{^{*1}}$ Charging temperature BK-60AAAHU $\,$ -10 to 75°C, BK-1100FHU -20 to 85°C

BATTERY SELECTION

CHARGE METHODS

to its original capacity. In order for a battery to be usable rechargeable cells, but Panasonic recommends the charge for a long period of time, it must be charged via the proper

Charge is the process of restoring a discharged battery charge method. Various methods are used to charge methods described below to charge its Ni-MH batteries.

	Cycle (repetitive) use			Standby (backup) use		
Charge system	Constant-current charge		Semi-constant-current	Trickle-	Intermittent	
	-∆V cutoff charging method	dT/dt cutoff charging method	charging method	charging method	charging method	
Operation overview VB: Battery voltage I ch: Charge current T: Battery surface temperature CV: Constant voltage	VB VB 1 ch - ΔV	VB Ich T T 1-2 (hr.)	VB I ch 15 (ht.)	VB VB I ch O 15 30 (hr.)	V8 8 8 8 8 8 8 8 8 8 8 8 8 8 8 8 8 8 8	
Features	Most common rapid- charging method	Charging-circuit cost is comparatively higher, but can prevent over-charge, extending cycle life in comparison to the -∆V cuttoff charging method	Charging circuit is simple and affordable	Charging circuit is simple and affordable Applicable to devices requiring continuous charging for long periods	Charging cost is com- paratively higher, but supports longer service life than trickle-charging	
Charge time	1 – 2 hrs	1 – 2 hrs	15 hrs	30 hrs or longer	15 hrs or longer	
Charge current	0.5 – 1 lt	0.5 – 1 lt	max. 0.1 lt	_	0.1 – 0.5 lt	
Trickle-charge current	1/30 – 1/20 lt	1/30 – 1/20 lt	_	1/30 – 1/20 lt	_	
Charge level at charge control	Approx. 100 – 120 %	Approx. 100 – 110 %	_	_	Approx. 120 %	
Infrastructure backup type	0	©	0	0	0	
Button-top type	0	0	_	_	0	
Standard type	0	©	_	_	0	
High rate discharge & rapid type	0	0	_	_	0	
Automotive backup type	_	_	_	_	0	

THE STEPS FOR SELECTING A TYPE OF BATTERY FOR USE AS THE POWER SUPPLY OF A DEVICE ARE SHOWN BELOW

Study of the proposed required specifications

Verify the battery specifications required for the power supply of the device and use those conditions as the standards for battery selection. For reference, the technological factors concerning battery selection are shown below.

Battery selection

Using the catalogs and data sheets for the batteries currently produced and marketed, narrow down the number of candidates to a few battery types. From those candidates, finalised at this stage.

select the one battery that most closely satisfies the ideal conditions required. In actual practice, the selection of a battery is rarely completed as easily as this. In most cases it is necessary to consider eliminating or relaxing some of the proposed specifications, and then select the most suitable battery from among those currently available to meet the adjusted conditions. This process makes it possible to select more economical batteries. If you have any doubts at this stage, consult closely with a battery engineer. In some cases, newly improved or newly developed batteries that are not yet listed in the catalog may be available. Normally the required specifications are also

TECHNOLOGICAL FACTORS CONCERNING BATTERY SELECTION

ELECTRICAL CHARACTERISTICS	CHARGE CONDITIONS	TEMPERATURE AND HUMIDITY CONDITIONS	SIZE, WEIGHT AND TERMINAL TYPE
Voltage rangeV maxV min. Load pattern Continuous loadmA [max.]mA [av.]mA [min.]	 Rapid charge Trickle float charge Charge time Charge temperature and atmosphere 	Temperature and humidity during use °C max°C min% max% min. Temperature and humidity during storage°C max°C min% max% min.	Diameter (mm) max. Height (mm) max. Length (mm) max. Width (mm) max. Mass (g) av. Terminal type
Intermittent load/pulse loadmA (max.)mA (av.)mA (min.) Intermittent time conditions Operating time Stopped time		BATTERY LIFE Operating life Storage period	OTHERS Atmospheric pressure Mechanical conditions Safety Interchangeability Marketability
			Price

SELECTION OF THE BATTERY

Page

25

HR11/45 24

HR15/51 26

HR15/51 27

HR17/43 29

HR17/50 30

HR17/50 31

HR17/67 32

HR15/49

HR15/51

Ni-MH battery technology is nowadays the Ni-Cd (Nickel-Cadmium) successor technology for rechargeable and portable devices. These batteries are ideal for less complex and cost sensitive applications. For example medical equipment and handheld devices.

FEATURES

BK-70AA

Model

number

STANDARD TYPE

High versatility for various application

MODEL NUMBER (EXAMPLE)

• Good balance in terms of capacity and lifetime

Diameter: AAA, AA, A

(some exceptions)

Nickel-Metal Hydride battery

Multiply this by 10 to obtain the rated capacity

• Various sizes for wide range of applications

APPLICATIONS Medical

- Communication
- Shaver
- Toothbrush
- Navigation device
- Torchlight
- Measurement
- Two way radio
- Construction sites signaling

17.0 +0/-0.7 | 50.0 +0/-2.0 | 36

17.0 +0/-0.7 | 50.0 +0/-2.0 | 37

17.0 +0/-0.7 | 67.0 +0/-2.0 | 53

18.2 +0/-0.7 | 67.5 +0/-1.5 | 61

UPS, etc.

BATTERY TYPE **FEATURES APPLICATIONS** N TYPE STANDARD TYPE • high energy Handheld Medical device appliance equipment **B TYPE BUTTON TOP BON** \ **\$** DRY BATTERY COMPATIBLE • low self-discharge Game • durable for cycle usage appliance controller H TYPE **INFRASTRUCTURE** FOR STANDARD/ PH TYPE HIGH RATE DISCHARGE Security Emergency • long life and high performance at high temp light • available for continuous charging for back up P TYPE HIGH RATE DISCHARGE

& RAPID CHARGE

• high Power: 10It discharge



Electric

equipment





Cable less vacuum

표

 $\mathbf{\omega}$

I

<u>_</u>

 \supset

BK-200A BK-210A BK-250A BK-380A BK-450A

BK-150AA BK-200AAP HHR-200A HHR-210A HHR-380A

Old model Dia-Size Nominal Nominal Typical Diameter Total height | Weight | IEC number meter capacity capacity (mm) (mm) voltage (mAh) (V) (mAh) BK-70AAAJ HHR-70AAAJ AAA 1.2 700 10.5 +0/-0.7 | 44.5 +0/-1.5 | 12 AAA 730 BK-70AA HHR-70AA AA AA 1.2 700 780 14.5 +0/-0.7 | 49.0 +0/-1.5 | 18 BK-110AA0 HHR-110AAO AA AA 1.2 1,100 1,180 14.5 +0/-0.7 | 50.5 +0/-1.5 | 24 HHR-150AA AA AA 1.2 1.500 1.580 14.5 +0/-0.7 | 50.5 +0/-1.5 | 25 AA AA 1.2 1.900 14.5 +0/-0.7 | 50.5 +0/-1.5 | 28 2 000 4/5A 17.0 +0/-0.7 | 43.0 +0/-1.5 | 32 AA 1.2 2,000 2.040

1.2

1.2

1.2

2,100

2,450

3,700

4,200

2,200

2,600

3,800

4,500

Α

Α

L-A

LFat/A LFat/A 1.2

U TYPE

INFRASTRUCTURE FOR LONG LIFE

• Refinement H type more superb performance for backup usage and extended temperature range













Wind turbine

AGV

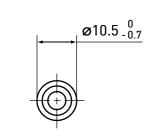
W TYPE

AUTOMOTIVE BACKUP

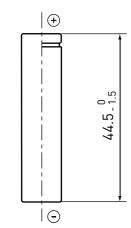
 designed for automotive application back up



DIMENSIONS (MM)





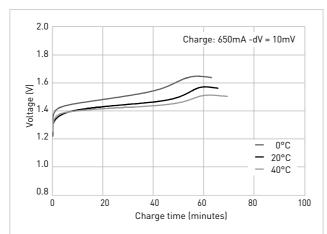


	Specifications			BK-70AAAJ
	Diameter (mm)			10.5 +0/-0.7
	То	tal height (mm)		44.5 +0/-1.5
	Αį	proximate weight (g	j)	12
	No	ominal voltage (V)		1.2
	ъ:		Typical capacity*2 (mAh)	730
	וט	scharge capacity*1	Nominal capacity*3 (mAh)	700
	Approx. internal impedance at 1,000Hz at charged state (m Ω)			35
	Charge Standard (mA x hrs.) Rapid*4 (mA x hrs.)		Standard (mA x hrs.)	70 x 16
			Rapid*4 (mA x hrs.)	650 x 1.2
		Charra (9C)	Standard	0 to 45
	au	Charge (°C)	Rapid	0 to 40
	Discharge (°C)	Discharge (°C)		-10 to 65
Ambient temperature Stora		<1 year	-20 to 35	
	Storage (°C)	<6 months	-20 to 45	
	Storage (*C)	<1 month	-20 to 55	
	Am		<1 week	-20 to 65

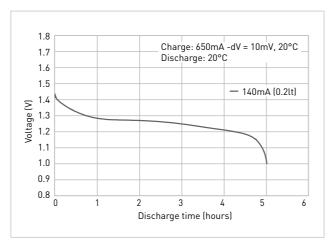
STANDARD TYPE AAA SIZE (HR11/45)

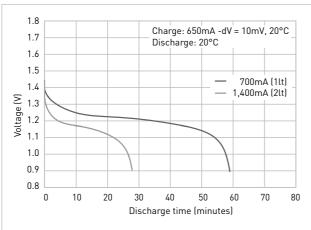
N TYPE

TYPICAL CHARGE CHARACTERISTICS



TYPICAL DISCHARGE CHARACTERISTICS



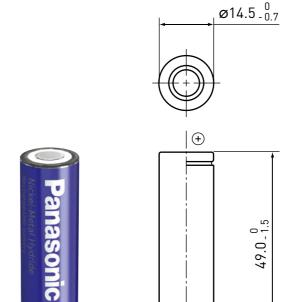


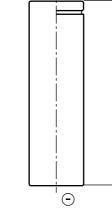
- *1 After charging at 0.1lt for 16 hours, discharging at 0.2lt.
- *2 Average capacity (mAh). For reference only.
- *3 Rated capacity (mAh).
- *4 Need specially designed control system. Please contact Panasonic for details.

BK-70AA

HHR-70AA(OLD)

DIMENSIONS (MM)





0

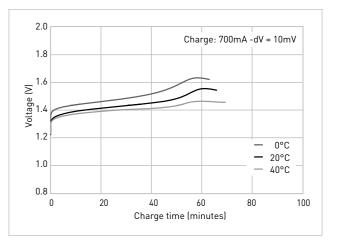
49.0

Specifications		BK-70AA	
Dia	ameter (mm)		14.5 +0/-0.7
To	tal height (mm)		49.0 +0/-1.5
Аp	proximate weight (g	1]	18
No	minal voltage (V)		1.2
D:		Typical capacity*2 (mAh)	780
וט	scharge capacity*1	Nominal capacity*3 (mAh)	700
	prox. internal imperate (m Ω)	dance at 1,000Hz at charged	25
		Standard (mA x hrs.)	70 x 16
Cn	arge	Rapid*4 (mA x hrs.)	700 x 1.2
	Charra (9C)	Standard	0 to 45
a)	Charge (°C)	Rapid	0 to 40
atur	Discharge (°C)		-10 to 65
nper		<1 year	-20 to 35
Ambient temperature	Storage (°C)	<6 months	-20 to 45
		<1 month	-20 to 55
		<1 week	-20 to 65

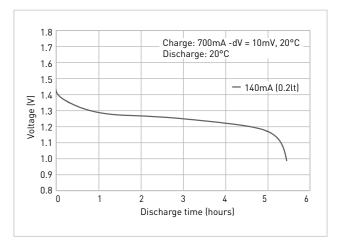
STANDARD TYPE AA SIZE (HR15/49)

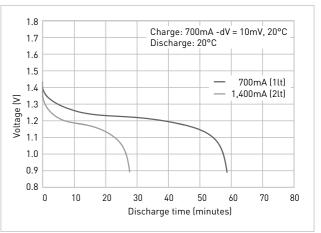
N TYPE

TYPICAL CHARGE CHARACTERISTICS



TYPICAL DISCHARGE CHARACTERISTICS





- $^{*1}\,$ After charging at 0.1lt for 16 hours, discharging at 0.2lt.
- *2 Average capacity (mAh). For reference only.
- *3 Rated capacity (mAh).
- *4 Need specially designed control system. Please contact Panasonic for details.

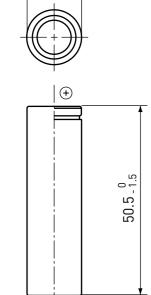
Battery performance and cycle life are strongly affected by how they are used. In order to maximise battery safety, please consult Panasonic when determining charge/discharge specs, warning label contents and design. The data in this document are for descriptive purposes only and are not intended to make or imply any guarantee or warranty.

BK-110AA0

HHR-110AAO (OLD)

DIMENSIONS (MM)

Panasonic



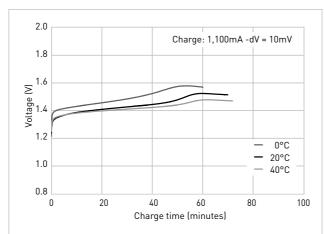
 $\emptyset 14.5_{-0.7}^{0}$

Specifications			BK-110AA0
Di	ameter (mm)		14.5 +0/-0.7
То	tal height (mm)		50.5 +0/-1.5
Αŗ	proximate weight (g	1)	24
No	ominal voltage (V)		1.2
D:		Typical capacity*2 (mAh)	1,180
וט	scharge capacity*1	Nominal capacity*3 (mAh)	1,100
Approx. internal impedance at 1,000Hz at charged state (m Ω)			16
Standard (mA x hrs.)		Standard (mA x hrs.)	110 x 16
CI	iai ge	Rapid*4 (mA x hrs.)	1,100 x 1.2
	Charge (°C)	Standard	0 to 45
a	Cliarge (*C)	Rapid	0 to 40
atur	Discharge (°C)		-10 to 65
Ambient temperature		<1 year	-20 to 35
	Storage (°C)	<6 months	-20 to 45
bier	Storage (*C)	<1 month	-20 to 55
Am		<1 week	-20 to 65

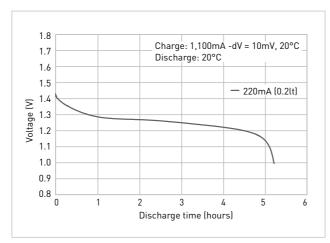
STANDARD TYPE AA SIZE (HR15/51)

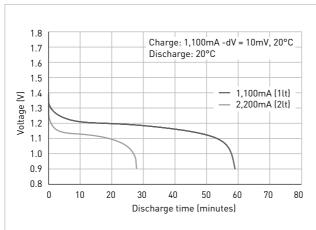
N TYPE

TYPICAL CHARGE CHARACTERISTICS



TYPICAL DISCHARGE CHARACTERISTICS



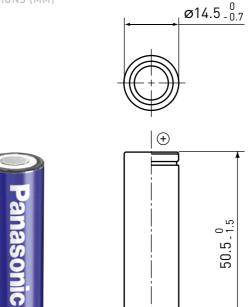


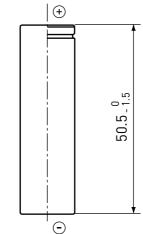
- *1 After charging at 0.1lt for 16 hours, discharging at 0.2lt.
- *2 Average capacity (mAh). For reference only.
- *3 Rated capacity (mAh).
- *4 Need specially designed control system. Please contact Panasonic for details.

BK-150AA

HHR-150AA (OLD)

DIMENSIONS (MM)



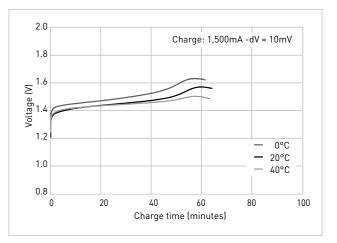


Specifications		BK-150AA
Diameter (mm)		14.5 +0/-0.7
Total height (mm)		50.5 +0/-1.5
Approximate weight (g)	25
Nominal voltage (V)		1.2
Discharge capacity*1	Typical capacity*2 (mAh)	1,580
Discharge capacity **	Nominal capacity*3 (mAh)	1,500
Approx. internal impe state (mΩ)	edance at 1,000Hz at charged	23
·h	Standard (mA x hrs.)	150 x 16
Charge	Rapid*4 (mA x hrs.)	1,500 x 1.2
Charra (9C)	Standard	0 to 45
Charge (°C)	Rapid	0 to 40
Discharge (°C)		-10 to 65
Discharge (°C) Storage (°C)	<1 year	-20 to 35
Storage (°C)	<6 months	-20 to 45
Storage (°C)	<1 month	-20 to 55
	<1 week	-20 to 65

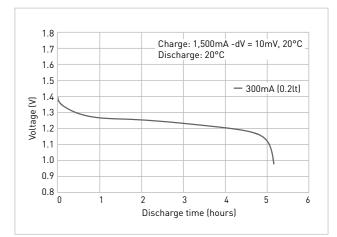
STANDARD TYPE AA SIZE (HR15/51)

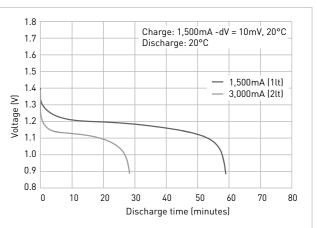
N TYPE

TYPICAL CHARGE CHARACTERISTICS



TYPICAL DISCHARGE CHARACTERISTICS





- $^{*1}\,$ After charging at 0.1lt for 16 hours, discharging at 0.2lt.
- *2 Average capacity (mAh). For reference only.
- *3 Rated capacity (mAh).
- *4 Need specially designed control system. Please contact Panasonic for details.

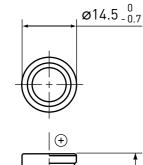
Battery performance and cycle life are strongly affected by how they are used. In order to maximise battery safety, please consult Panasonic when determining charge/discharge specs, warning label contents and design. The data in this document are for descriptive purposes only and are not intended to make or imply any guarantee or warranty.

BK-200AAP

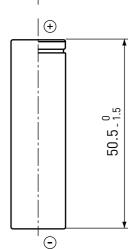
STANDARD TYPE AA SIZE (HR15/51)

N TYPE

DIMENSIONS (MM)

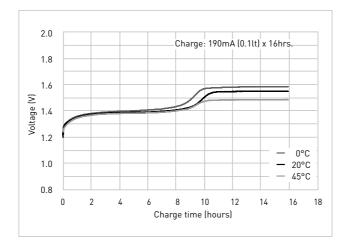




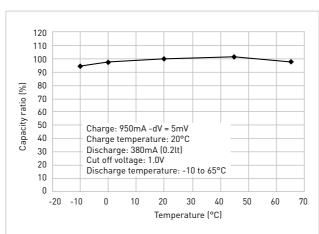


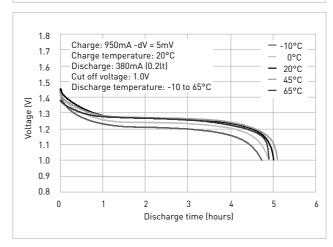
Sp	Specifications		BK-200AAP
Di	Diameter (mm)		14.5 +0/-0.7
To	otal height (mm)		50.5 +0/-1.5
Αį	oproximate weight (ç	g)	28
No	ominal voltage (V)		1.2
D:	scharge capacity*1	Typical capacity*2 (mAh)	1,980
וט	scriar ge capacity "	Nominal capacity*3 (mAh)	1,900
	Approx. internal impedance at 1,000Hz at charged state $(m\Omega)$		20
CI	narge	Standard (mA x hrs.)	190 x 16
CI	iai ye	Rapid*4 (mA x hrs.)	1,900 x 1.2
	Charge (°C)	Standard	0 to 45
a	Cital ge (°C)	Rapid	0 to 40
atur	Discharge (°C)		-10 to 65
nper		<1 year	-20 to 35
nt ter	Storage (°C)	<6 months	-20 to 45
bien	Discharge (°C)	<1 month	-20 to 55
An		<1 week	-20 to 65

TYPICAL CHARGE CHARACTERISTICS



TYPICAL DISCHARGE CHARACTERISTICS



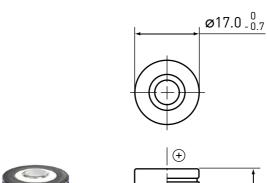


- *1 After charging at 0.1lt for 16 hours, discharging at 0.2lt.
- *2 Average capacity (mAh). For reference only.
- *3 Rated capacity (mAh).
- *4 Need specially designed control system. Please contact Panasonic for details.

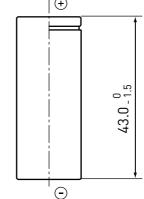
BK-200A

HHR-200A (OLD)

DIMENSIONS (MM)





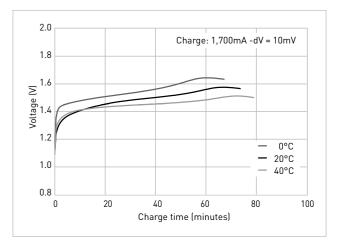


Sp	ecifications	BK-200A	
Di	Diameter (mm)		17.0 +0/-0.7
То	tal height (mm)		43.0 +0/-1.5
A	proximate weight (g	ı)	32
No	ominal voltage (V)		1.2
n:	scharge capacity*1	Typical capacity*2 (mAh)	2,040
וט	scriar ge capacity "	Nominal capacity*3 (mAh)	2,000
	oprox. internal impe ate (mΩ)	20	
		Standard (mA x hrs.)	200 x 16
CI	narge	Rapid*4 (mA x hrs.)	1,700 x 1.2
	Charge (°C)	Standard	0 to 45
Φ	Charge (*C)	Rapid	0 to 40
atur	Discharge (°C)		-10 to 65
nper		<1 year	-20 to 35
t ter	Starage (9C)	<6 months	-20 to 45
bier	Discharge (°C)	<1 month	-20 to 55
An		<1 week	-20 to 65

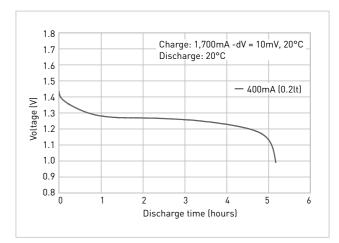
STANDARD TYPE 4/5A SIZE (HR17/43)

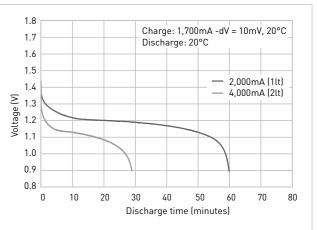
N TYPE

TYPICAL CHARGE CHARACTERISTICS

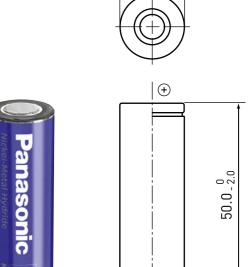


TYPICAL DISCHARGE CHARACTERISTICS





- $^{*1}\,$ After charging at 0.1lt for 16 hours, discharging at 0.2lt.
- $^{\ast 2}$ Average capacity (mAh). For reference only.
- *3 Rated capacity (mAh).
- *4 Need specially designed control system. Please contact Panasonic for details.



 \odot

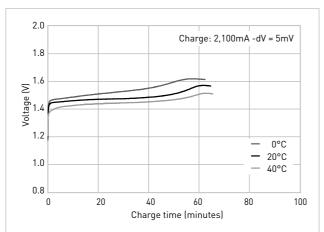
Ø17.0_{-0.7}

SI	pecifications	BK-210A	
Di	iameter (mm)		17.0 +0/-0.7
To	otal height (mm)		50.0 +0/-2.0
A	pproximate weight (g	g)	36
N	ominal voltage (V)		1.2
Di	ischarge capacity*1	Typical capacity*2 (mAh)	2,200
וט	isclial ge capacity.	Nominal capacity*3 (mAh)	2,100
	pprox. internal impe ate (mΩ)	20	
CI	Standard (mA x hrs.)		210 x 16
CI	harge	Rapid*4 (mA x hrs.)	2,100 x 1.2
	Charge (°C)	Standard	0 to 45
a	Charge (°C)	Rapid	0 to 40
atur	Discharge (°C)		-10 to 65
Discharge (°C) Storage (°C)		<1 year	-20 to 35
	Storage (°C)	<6 months	-20 to 45
		<1 month	-20 to 55
		<1 week	-20 to 65

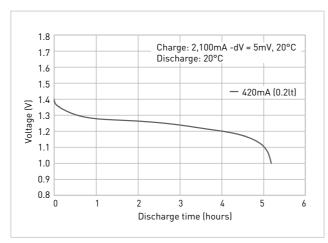
STANDARD TYPE A SIZE (HR17/50)

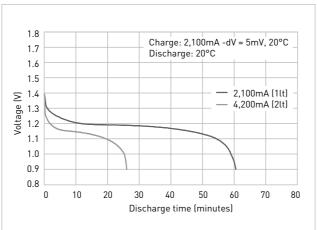
N TYPE

TYPICAL CHARGE CHARACTERISTICS



TYPICAL DISCHARGE CHARACTERISTICS

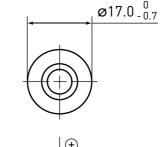




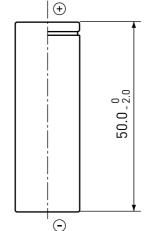
- *1 After charging at 0.1lt for 16 hours, discharging at 0.2lt.
- *2 Average capacity (mAh). For reference only.
- Rated capacity (mAh
- *4 Need specially designed control system. Please contact Panasonic for details.

BK-250A

DIMENSIONS (MM)





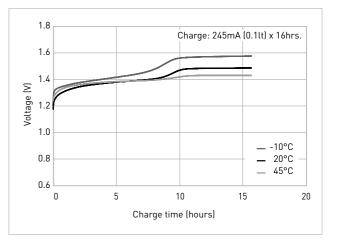


Specifications	BK-250A	
Diameter (mm)		17.0 +0/-0.7
Total height (mm)		50.0 +0/-2.0
Approximate weight (j)	37
Nominal voltage (V)		1.2
Disabanna sanasibu#1	Typical capacity*2 (mAh)	2,600
Discharge capacity*1	Nominal capacity*3 (mAh)	2,450
Approx. internal impe state (mΩ)	20	
Ch	Standard (mA x hrs.)	245 x 16
Charge	Rapid*4 (mA x hrs.)	2,450 x 1.2
	Standard	0 to 45
D Channa (9C)		
Charge (°C)	Rapid	0 to 40
Charge (°C) Discharge (°C)	Rapid	0 to 40 -30 to 65
Charge (°C) Discharge (°C)	Rapid <1 year	
		-30 to 65

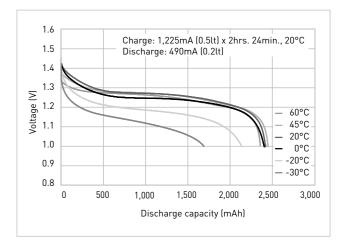
LOW TEMPERATURE TYPE A SIZE (HR17/50)

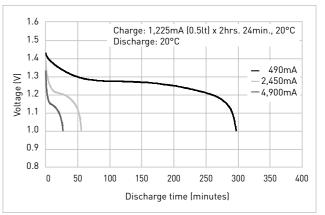
N TYPE

TYPICAL CHARGE CHARACTERISTICS



TYPICAL DISCHARGE CHARACTERISTICS





- *1 After charging at 0.1lt for 16 hours, discharging at 0.2lt.
- *2 Average capacity (mAh). For reference only.
- *3 Rated capacity (mAh).
- *4 Need specially designed control system. Please contact Panasonic for details.

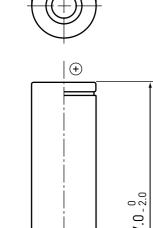
Battery performance and cycle life are strongly affected by how they are used. In order to maximise battery safety, please consult Panasonic when determining charge/discharge specs, warning label contents and design. The data in this document are for descriptive purposes only and are not intended to make or imply any guarantee or warranty.

N TYPE

BK-380A HHR-380A (OLD)

DIMENSIONS (MM)

Panasonic



Ø17.0_{-0.7}

	(+)	
		67.0 - 2.0
	\odot	

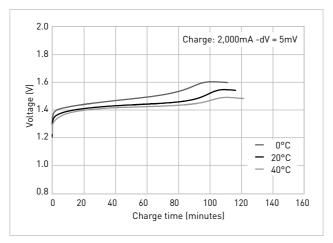
S	ecifications	BK-380A	
Di	ameter (mm)	17.0 +0/-0.7	
To	otal height (mm)		67.0 +0/-2.0
A	oproximate weight (g)	53
N	ominal voltage (V)		1.2
D:		Typical capacity*2 (mAh)	3,800
DI	scharge capacity*1	Nominal capacity*3 (mAh)	3,700
	oprox. internal impe ate (mΩ)	25	
CI	Standard (mA x hrs.)		370 x 16
CI	narge	Rapid*4 (mA x hrs.)	2,000 x 1.2
	Charra (9C)	Standard	0 to 45
a	Charge (°C)	Rapid	0 to 40
atur	Discharge (°C)		-10 to 65
nper		<1 year	-20 to 35
t ter	Change (90)	<6 months	-20 to 45
Ambient temperature	Storage (°C)	<1 month	-20 to 55
Am		<1 week	-20 to 65

L-A SIZE (HR17/67)

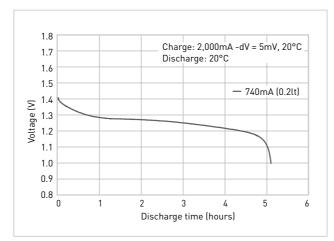
N TYPE

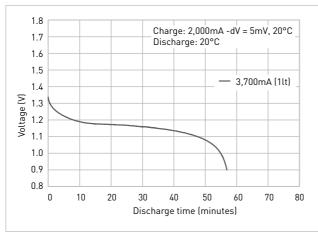
TYPICAL CHARGE CHARACTERISTICS

STANDARD TYPE



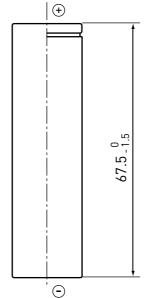
TYPICAL DISCHARGE CHARACTERISTICS





- *1 After charging at 0.1lt for 16 hours, discharging at 0.2lt.
- *2 Average capacity (mAh). For reference only.
- *4 Need specially designed control system. Please contact Panasonic for details.

BK-450A HHR-450A (OLD) DIMENSIONS (MM) (+) anasonic

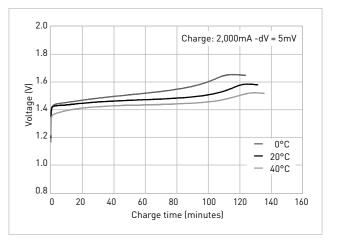


ø18.2_{-0.7}

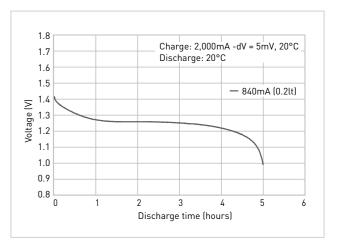
pecifications	BK-450A	
iameter (mm)	18.2 +0/-0.7	
otal height (mm	1	67.5 +0/-1.5
pproximate wei	ght (g)	61
lominal voltage	(V)	1.2
licchargo canac	Typical capacity*2 (mAh)	4,500
ischarge capac	Nominal capacity*3 (mAh)	4,200
approx. internal tate (mΩ)	25	
haraa	Standard (mA x hrs.)	420 x 16
Charge	Rapid*4 (mA x hrs.)	2,000 x 1.2
Charge (°C)	Standard	0 to 45
Cital ge (*C)	Rapid	0 to 40
Discharge (°	C)	-10 to 65
•	<1 year	-20 to 35
Storage (°C)	<6 months	-20 to 45
Storage (°C)	<1 month	-20 to 55
Discharge (°C)	<1 week	-20 to 65

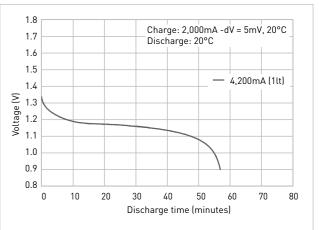
STANDARD TYPE LFAT/A SIZE

TYPICAL CHARGE CHARACTERISTICS



TYPICAL DISCHARGE CHARACTERISTICS





- $^{*1}\,$ After charging at 0.1lt for 16 hours, discharging at 0.2lt.
- *2 Average capacity (mAh). For reference only.
- *3 Rated capacity (mAh).
- *4 Need specially designed control system. Please contact Panasonic for details.

BK-80AAAB

HHR-80AAAB (OLD)

DIMENSIONS (MM)

The Panasonic button type batteries are compatible with dry batteries such as Alkaline and can be used up to 1,800 times based on IEC*1 standards. Besides they provide a high capacity level and a low self-discharge.

FEATURES

- Offers long charge / discharge cycle life, about 1,800 times
- Low self-discharge and long storage life (still have 90% capacity after storage for 1 year)
- Compatibility with Alkaline battery

- Flash light
- Personal digital assistant
- Toothbrush
- Shaver

MODEL NUMBER (EXAMPLE)

BK-80AAAB

Cap shape: button top type

Diameter: AAA, AA

Multiply this by 10 to obtain the rated capacity

(some exceptions)

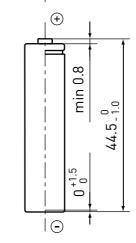
Nickel-Metal Hydride battery

Model number	Old model number	Dia- meter	Size	Nominal voltage (V)	Nominal capacity (mAh)	Typical capacity (mAh)	Diameter (mm)	Total height (mm)	Weight (g)	IEC	Page
BK-80AAAB*1	HHR-80AAAB	AAA	AAA	1.2	750	780	10.5 +0/-0.7	44.5 +0/-1.0	12	HR11/45	35
BK-200AAB*2	-	AA	AA	1.2	1,900	2,000	14.5 +0/-0.7	50.5 +0/-1.0	28	HR15/51	36



APPLICATIONS

- Remote control, etc.



ø10.5 _{-0.7}

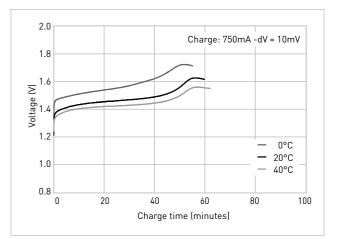
ø3.6 _{-0.5}

Sp	ecifications		BK-80AAAB
Di	ameter (mm)		10.5 +0/-0.7
То	tal height (mm)	44.5 +0/-1.0	
Aŗ	proximate weight (g	12	
No	ominal voltage (V)	1.2	
Discharge capacity*1		Typical capacity*2 (mAh)	780
		Nominal capacity*3 (mAh)	750
	pprox. internal imperate (mΩ)	30	
Charge		Standard (mA x hrs.)	75 x 16
		Rapid*4 (mA x hrs.)	750 x 1.2
	01 (00)	Standard	0 to 45
d)	Charge (°C)	Rapid	0 to 40
Ambient temperature	Discharge (°C)		-10 to 65
nper		<1 year	-20 to 35
t ten	C+ (00)	<6 months	-20 to 45
bien	Storage (°C)	<1 month	-20 to 55
Am		<1 week	-20 to 65

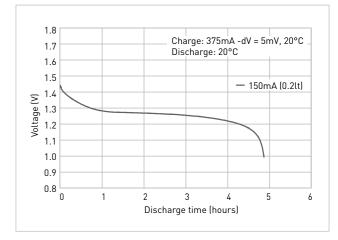
BUTTON TOP TYPE AAA SIZE (HR11/45)

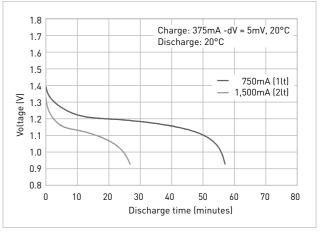
B TYPE

TYPICAL CHARGE CHARACTERISTICS



TYPICAL DISCHARGE CHARACTERISTICS





- $^{*1}\,$ After charging at 0.1lt for 16 hours, discharging at 0.2lt.
- $^{\ast 2}$ Average capacity (mAh). For reference only.
- *4 Need specially designed control system. Please contact Panasonic for details.

^{*1} Compatible with consumer AAA size.

BK-200AAB

DIMENSIONS (MM)

Panasonic

Specifications

H TYPE

INFRASTRUCTURE STANDARD TYPE

The expected life of these back-up batteries is about 4 to 6 years and therefore approximately twice the lifetime compared to standard Ni-MH batteries. In addition they are capable of delivering excellent charge characteristics at high temperature (60°C). Recommended applications are for example emergency light, solar application and back-up for base station.

FEATURES

- Enables use in wide range of temperatures (-10 to +60)
- Small size with long operational life (4-6 years)

APPLICATIONS

- Medical equipment
- Emergency lighting
- POS system
- Solar window shutter
- Shaver, etc.

3,500 3,700 18.2 +0/-0.7 67.5 +0/-1.5 60

TYPICAL CHARGE CHARACTERISTICS

BUTTON TOP TYPE

AA SIZE (HR15/51)

0.1

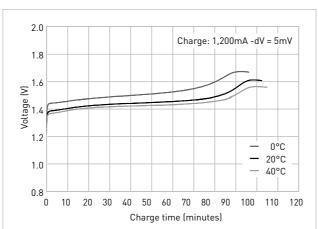
D.

BK-200AAB

-20 to 55

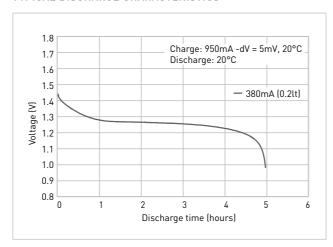
-20 to 65

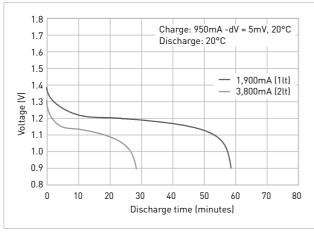
(-)



B TYPE

TYPICAL DISCHARGE CHARACTERISTICS





Di	iameter (mm)	14.5 +0/-0.7	
To	otal height (mm)	50.5 +0/-1.0	
A	pproximate weight (g	28	
N	ominal voltage (V)	1.2	
ni	ischarge capacity*1	Typical capacity*2 (mAh)	2,000
וט		Nominal capacity*3 (mAh)	1,900
	pprox. internal imperate (mΩ)	25	
CI	harma	Standard (mA x hrs.)	190 x 16
CI	harge	Rapid*4 (mA x hrs.)	1,200 x 1.2
	Charge (°C)	Standard	0 to 45
a	Cilarge (C)	Rapid	0 to 40
atur	Discharge (°C)	Discharge (°C)	
temperature		<1 year	-20 to 35
te		<6 months	-20 to 45

*1 After charging at 0.1lt for 16 hours, discharging at 0.2lt.

<1 month

<1 week

- *2 Average capacity (mAh). For reference only.
- 3 Rated capacity (mAh

Storage (°C)

*4 Need specially designed control system. Please contact Panasonic for details.

MODEL NUMBER (EXAMPLE)

BK-70AAH

BK-370AH

| Infrastructure for standard | Diameter: AAA, AA, A, F | Multiply this by 10 to obtain the rated capacity | (some exceptions)

HHR-370AH LFat/A LFat/A 1.2

Nickel-Metal Hydride battery

Model number	Old model number	Dia- meter	Size	Nominal voltage (V)	Nominal capacity (mAh)	Typical capacity (mAh)	Diameter (mm)	Total height (mm)	Weight (g)	IEC	Page
BK-70AAH	-	AA	AA	1.2	700	750	14.5 +0/-0.7	49.0 +0/-1.5	18	HR15/49	38
BK-110AAH	-	AA	AA	1.2	1,100	1,180	14.5 +0/-0.7	50.5 +0/-1.5	24	HR15/51	39
BK-150AAH	_	AA	AA	1.2	1,450	1,530	14.5 +0/-0.7	50.5 +0/-1.5	25	HR15/51	40
BK-160AH	_	Α	4/5A	1.2	1,600	1,720	17.0 +0/-0.7	43.0 +0/-1.5	29	HR17/43	41
BK-210AH	HHR-210AH	Α	А	1.2	1,900	2,050	17.0 +0/-0.7	50.0 +0/-2.0	35	HR17/50	42



Battery performance and cycle life are strongly affected by how they are used. In order to maximise battery safety, please consult Panasonic when determining charge/discharge specs, warning label contents and design. The data in this document are for descriptive purposes only and are not intended to make or imply any guarantee or warranty.

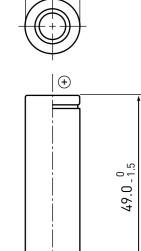
INFRASTRUCTURE FOR STANDARD AA SIZE (HR15/49)

H TYPE

DIMENSIONS (MM)

Panasonic

Specifications



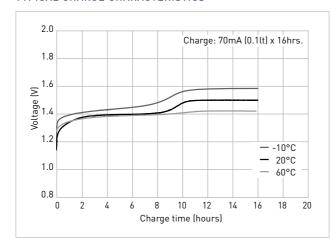
BK-70AAH

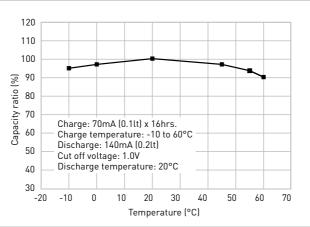
ø14.5_{-0.7}

	(+)	
		49.0 0.0
	<u>-</u>	

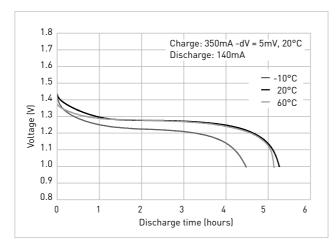
9	cemeations	D10 7070 111		
Dia	ameter (mm)	14.5 +0/-0.7		
То	tal height (mm)		49.0 +0/-1.5	
Аp	proximate weight (g	18		
No	minal voltage (V)	1.2		
D:	scharge capacity*1	Typical capacity*2 (mAh)	750	
וט	scharge capacity**	Nominal capacity*3 (mAh)	700	
	prox. internal impe ate (mΩ)	25		
	Standard (mA x hrs.)		70 x 16	
		Rapid*4 (mA x hrs.)	350 x 2.4	
Cn	arge	Low rate (mA x hrs.)	35 x 32	
		Low rate (ma x nrs.)	23 x 48	
		Standard	40. (0	
	Charge (°C)	Low rate	-10 to 60	
d)		Rapid	-10 to 45	
atur	Discharge (°C)	•	-10 to 60	
nper		<1 year	-20 to 35	
ıt ter	Charage (9C)	<6 months	-20 to 45	
Discharge (°C) Storage (°C)	<1 month	-20 to 55		
An	E E	<1 week	-20 to 65	

TYPICAL CHARGE CHARACTERISTICS





TYPICAL DISCHARGE CHARACTERISTICS



- $^{\ast 1}$ After charging at 0.1lt for 16 hours, discharging at 0.2lt.
- *2 Average capacity (mAh). For reference only.
- *3 Rated capacity (mAh).
- *4 Need specially designed control system. Please contact Panasonic for details.

BK-110AAH

DIMENSIONS (MM)

 $\emptyset 14.5_{-0.7}^{0}$



H TYPE



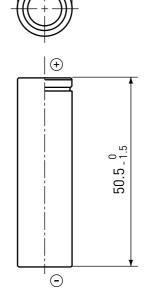
Specifications

Diameter (mm)

Total height (mm)

Approximate weight (g)

I



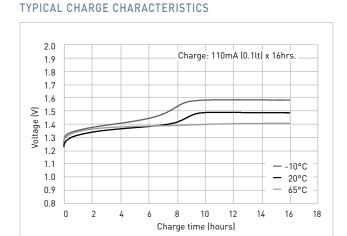
BK-110AAH

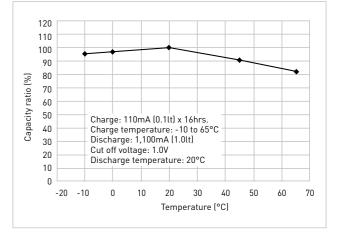
14.5 +0/-0.7

50.5 +0/-1.5

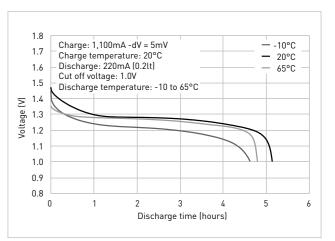
24

lo	minal voltage (V)	1.2		
		Typical capacity*2 (mAh)	1,180	
Discharge capacity*1		Nominal capacity*3 (mAh)	1,100	
-	prox. internal impe ate (mΩ)	17		
		Standard (mA x hrs.)	110 x 16	
\L		Rapid*4 (mA x hrs.)	1,100 x 2.4	
'n	arge		55 x 32	
		Low rate (mA x hrs.)	37 x 48	
		Low rate	-10 to 60	
	Charge (°C)	Standard		
		Rapid	-10 to 45	
	Discharge (°C)		-10 to 60	
		<1 year	-20 to 35	
	Storage (9C)	<6 months	-20 to 45	
	Storage (°C)	<1 month	-20 to 55	
		<1 week	-20 to 65	





TYPICAL DISCHARGE CHARACTERISTICS

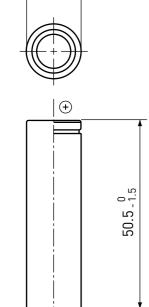


- *1 After charging at 0.1lt for 16 hours, discharging at 0.2lt.
- *2 Average capacity (mAh). For reference only.
- *3 Rated capacity (mAh).
- *4 Need specially designed control system. Please contact Panasonic for details.

Battery performance and cycle life are strongly affected by how they are used. In order to maximise battery safety, please consult Panasonic when determining charge/discharge specs, warning label contents and design. The data in this document are for descriptive purposes only and are not intended to make or imply any guarantee or warranty.

Battery performance and cycle life are strongly affected by how they are used. In order to maximise battery safety, please consult Panasonic when determining charge/discharge specs, warning label contents and design. The data in this document are for descriptive purposes only and are not intended to make or imply any guarantee or warranty.

Specifications



ø14.5_{-0.7}

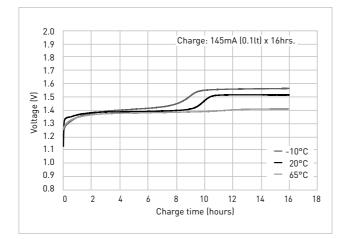
BK-150AAH

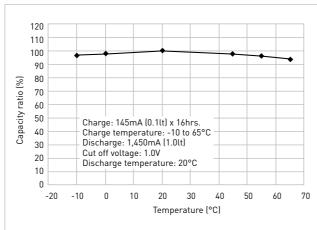
	$ \oplus$	
Panasonic		50.5 - 1.5
	<u> </u>	'

Di	ameter (mm)		14.5 +0/-0.7
То	tal height (mm)	50.5 +0/-1.5	
Αŗ	proximate weight (g	25	
No	ominal voltage (V)		1.2
n;	scharge capacity*1	Typical capacity*2 (mAh)	1,530
וט	scrial ge capacity	Nominal capacity*3 (mAh)	1,450
	pprox. internal impe ate (mΩ)	17	
		Standard (mA x hrs.)	145 x 16
		Rapid*4 (mA x hrs.)	1,450 x 1.2
U	narge	Low rate (mA x hrs.)	73 x 32
		Low rate (IIIA X III 5.)	48 x 48
	Charge (°C)	Low rate Standard	-10 to 60
d)		Rapid	-10 to 45
atur	Discharge (°C)		-10 to 60
Ambient temperature		<1 year	-20 to 35
	Change (90)	<6 months	-20 to 45
	Storage (°C)	<1 month	-20 to 55
Αn		<1 week	-20 to 65

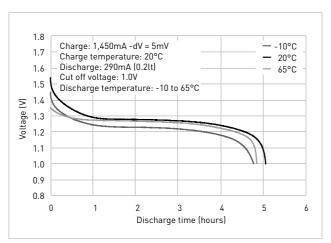
INFRASTRUCTURE FOR STANDARD

TYPICAL CHARGE CHARACTERISTICS





TYPICAL DISCHARGE CHARACTERISTICS



- $^{*1}\,$ After charging at 0.1lt for 16 hours, discharging at 0.2lt.
- *2 Average capacity (mAh). For reference only.

make or imply any guarantee or warranty.

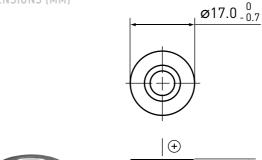
- *3 Rated capacity (mAh).
- *4 Need specially designed control system. Please contact Panasonic for details.

Battery performance and cycle life are strongly affected by how they are used. In order to maximise battery safety, please consult Panasonic when deter-

mining charge/discharge specs, warning label contents and design. The data in this document are for descriptive purposes only and are not intended to

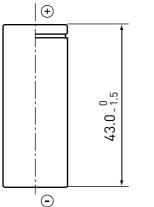
BK-160AH

DIMENSIONS (MM)





Specifications



BK-160AH

-20 to 55

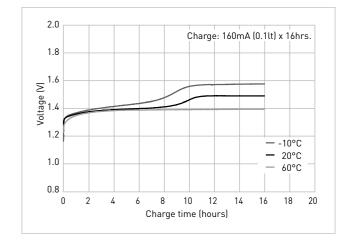
-20 to 65

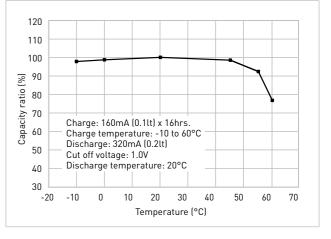
Dia	ameter (mm)	17.0 +0/-0.7	
То	tal height (mm)	43.0 +0/-1.5	
Ap	proximate weight (g	j)	29
No	ominal voltage (V)		1.2
Di.	scharge capacity*1	Typical capacity*2 (mAh)	1,720
וט	scriar ye capacity	Nominal capacity*3 (mAh)	1,600
	oprox. internal imperate (m Ω)	20	
•		Standard (mA x hrs.)	160 x 16
Ch		Rapid*4 (mA x hrs.)	800 x 2.4
UII	arge	Low rate (mA x hrs.)	80 x 32
		LOW Fate (IIIA X III 5.)	53 x 48
		Standard	-10 to 60
	Charge (°C)	Low rate	-10 to 60
a		Rapid	-10 to 45
nt temperature	Discharge (°C)		-10 to 60
nper		<1 year	-20 to 35
ıt teı	Storage (°C)	<6 months	-20 to 45
<u> :</u>	Storage (°C)		

INFRASTRUCTURE FOR STANDARD 4/5A SIZE (HR17/43)

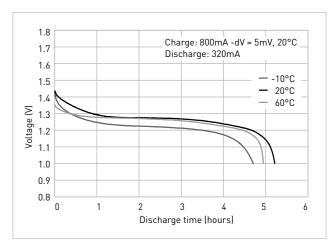
H TYPE

TYPICAL CHARGE CHARACTERISTICS





TYPICAL DISCHARGE CHARACTERISTICS



<1 week *1 After charging at 0.1lt for 16 hours, discharging at 0.2lt.

<1 month

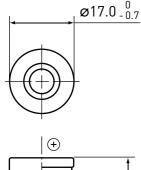
- *2 Average capacity (mAh). For reference only.
- *3 Rated capacity (mAh).
- *4 Need specially designed control system. Please contact Panasonic for details.

INDIVIDUAL DATA SHEETS

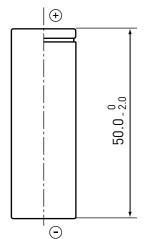
BK-210AH

HHR-210AH (OLD)

DIMENSIONS (MM)







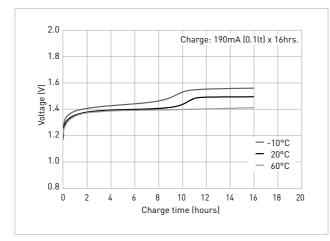
DIC OLONIA

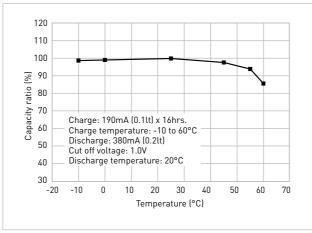
Sp	ecifications	BK-210AH	
Dia	ameter (mm)	17.0 +0/-0.7	
То	tal height (mm)	50.0 +0/-2.0	
Ap	proximate weight (g	g)	35
No	ominal voltage (V)		1.2
D:		Typical capacity*2 (mAh)	2,050
וט	scharge capacity*1	Nominal capacity*3 (mAh)	1,900
	prox. internal impe ate (mΩ)	20	
		Standard (mA x hrs.)	190 x 16
Ch		Rapid*4 (mA x hrs.)	1,000 x 2.3
Charge		Low rate (mA x hrs.)	105 x 32
		LOW rate (IIIA X III 5.)	70 x 48
		Standard	-10 to 60
	Charge (°C)	Low rate	-10 (0 60
a		Rapid	-10 to 45
atur	Discharge (°C)		-10 to 60
nper		<1 year	-20 to 35
Ambient temperature	Storage (°C)	<6 months	-20 to 45
bier	Storage (*C)	<1 month	-20 to 55
Am		<1 week	-20 to 65

INFRASTRUCTURE FOR STANDARD A SIZE (HR17/50)

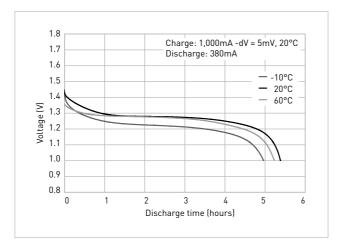
H TYPE

TYPICAL CHARGE CHARACTERISTICS





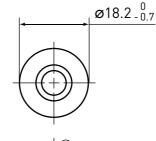
TYPICAL DISCHARGE CHARACTERISTICS



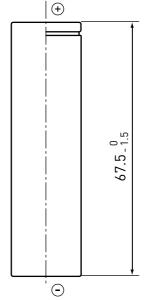
- $^{*1}\,$ After charging at 0.1lt for 16 hours, discharging at 0.2lt.
- *2 Average capacity (mAh). For reference only.
- *3 Rated capacity (mAh).
- *4 Need specially designed control system. Please contact Panasonic for details.

BK-370AH HHR-370AH (OLD)

DIMENSIONS (MM)







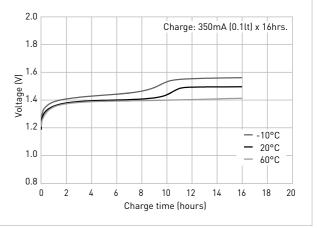
Specifications	BK-370AH					
Diameter (mm)	18.2 +0/-0.7					
Total height (mm)	•	67.5 +0/-1.5				
Approximate weight	(g)	60				
Nominal voltage (V)	Nominal voltage (V)					
D: 1 : +1	Typical capacity*2 (mAh)	3,700				
Discharge capacity*	Nominal capacity*3 (mAh)	3,500				
Approx. internal imp	Approx. internal impedance at 1,000Hz at charged state (m Ω)					
	Standard (mA x hrs.)	350 x 16				
01	Rapid*4 (mA x hrs.)	3,000 x 1.4				
Charge	Low rate (mA x hrs.)	185 x 32				
	LOW Fate (IIIA X III S.)	123 x 48				
	Standard	· -10 to 60				
Charge (°C)	Low rate	-10 10 60				
ø	Rapid	-10 to 45				
Discharge (°C)		-10 to 60				
ā	-1 4005	20 +0 25				

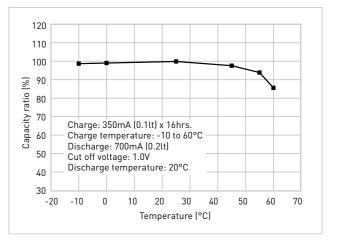


INFRASTRUCTURE FOR STANDARD LFAT/A SIZE

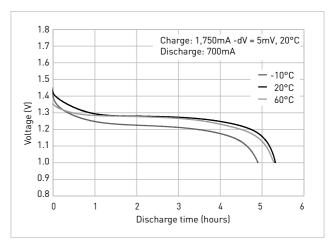
H TYPE

TYPICAL CHARGE CHARACTERISTICS





TYPICAL DISCHARGE CHARACTERISTICS



- *1 After charging at 0.1lt for 16 hours, discharging at 0.2lt.
- *2 Average capacity (mAh). For reference only.

make or imply any guarantee or warranty.

- *3 Rated capacity (mAh).
- *4 Need specially designed control system. Please contact Panasonic for details.

Battery performance and cycle life are strongly affected by how they are used. In order to maximise battery safety, please consult Panasonic when deter-

INDIVIDUAL DATA SHEETS

HIGH RATE DISCHARGE & HIGH TEMPERATURE TYPE

PH TYPE

These state-of-the-art back-up batteries deliver excellent current discharge characteristics at high temperature (60°C). They are able to power applications such as back-up for UPS, POS systems and solar window shutter.

FEATURES

- Long 4-6 years operational life
- High rate discharge (5lt discharge@20°C) available

APPLICATIONS

- Garden tool
- Electric vehicle

MODEL NUMBER (EXAMPLE)

BK-330APH

Infrastructure for high rate discharge Diameter: A, SC, C

Multiply this by 10 to obtain the rated capacity (some exceptions)

Nickel-Metal Hydride battery

Model number	Old model number	Dia- meter	Size	Nominal voltage (V)	Nominal capacity (mAh)			Total height (mm)	Weight (g)	IEC	Page
BK-330APH	HHR-330APH	LFat/A	LFat/A	1.2	3,200	3,300	18.2 +0/-0.7	67.5 +0/-1.5	59	-	45
BK-250SCH	HHR-250SCH	SC	SC	1.2	2,500	2,650	23.0 +0/-1.0	43.0 +0/-1.5	53	HR23/43	46

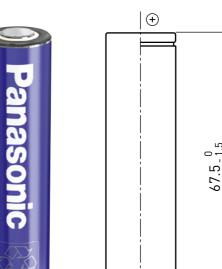
- Medical equipment
- Robot cleaner

HHR-330APH (OLD)

BK-330APH



Ø18.2_{-0.7}



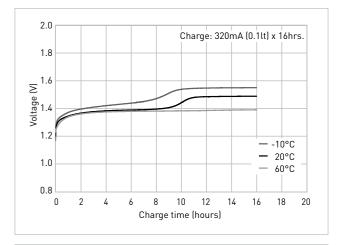
 \odot

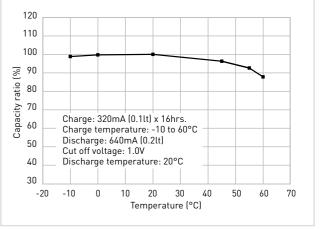
		1	
Sp	ecifications	BK-330APH	
Di	ameter (mm)		18.2 +0/-0.7
То	tal height (mm)		67.5 +0/-1.5
Αŗ	proximate weight (g	1	59
No	ominal voltage (V)		1.2
D:	scharge capacity*1	Typical capacity*2 (mAh)	3,300
וט	scharge capacity*	Nominal capacity*3 (mAh)	3,200
	oprox. internal imped ate (mΩ)	5.5	
		Standard (mA x hrs.)	320 x 16
01		Rapid*4 (mA x hrs.)	1,650 x 2.4
U	narge	Low rate (mA x hrs.)	165 x 32
		LOW Tate (IIIA X III S.)	110 x 48
		Standard	-10 to 60
	Charge (°C)	Low rate	-10 10 60
a		Rapid	-10 to 45
atur	Discharge (°C)		-10 to 60
nper		<1 year	-20 to 35
ıt ter	Change (9C)	<6 months	-20 to 45
Ambient temperature	Storage (°C)	<1 month	-20 to 55
An		<1 week	-20 to 65

INFRASTRUCTURE FOR HIGH RATE DISCHARGE LFAT/A SIZE

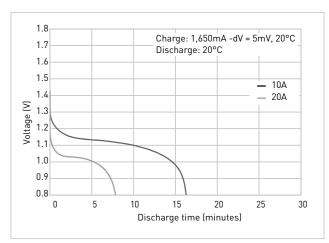
PH TYPE

TYPICAL CHARGE CHARACTERISTICS





TYPICAL DISCHARGE CHARACTERISTICS



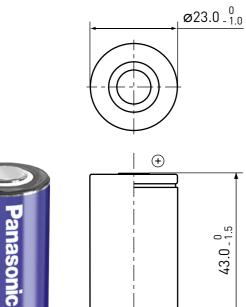
- *1 After charging at 0.1lt for 16 hours, discharging at 0.2lt.
- *2 Average capacity (mAh). For reference only.
- *3 Rated capacity (mAh).
- *4 Need specially designed control system. Please contact Panasonic for details.

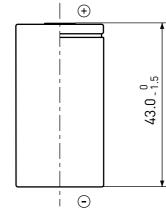
BATTERY INDEX

BK-250SCH HHR-250SCH (OLD)

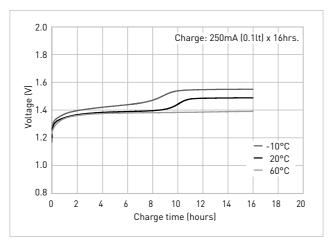
INFRASTRUCTURE FOR HIGH RATE DISCHARGE SC SIZE (HR23/43)

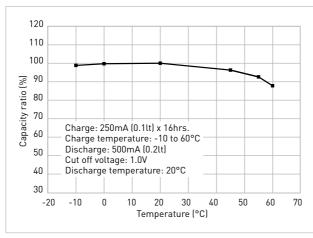
PH TYPE

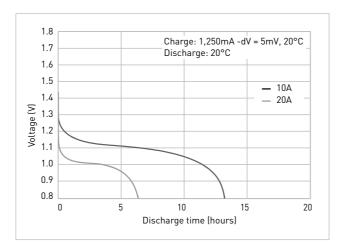




S	pecifications	BK-250SCH	
Di	ameter (mm)	23.0 +0/-1.0	
To	tal height (mm)		43.0 +0/-1.5
A	oproximate weight (g	1	53
N	ominal voltage (V)		1.2
D:	scharge capacity*1	Typical capacity*2 (mAh)	2,650
וט	scriar ge capacity.	Nominal capacity*3 (mAh)	2,500
	oprox. internal imped ate (mΩ)	5	
		Standard (mA x hrs.)	250 x 16
CI		Rapid*4 (mA x hrs.)	1,250 x 2.4
CI	narge	Low rate (mA x hrs.)	125 x 32
		LOW rate (IIIA X III S.)	83 x 48
		Standard	-10 to 60
	Charge (°C)	Low rate	-10 to 60
ė		Rapid	-10 to 45
atur	Discharge (°C)		-10 to 60
nper		<1 year	-20 to 35
Ambient temperature	Storage (°C)	<6 months	-20 to 45
nbier	Storage (*C)	<1 month	-20 to 55
Am		<1 week	-20 to 65







HIGH RATE DISCHARGE & RAPID CHARGE TYPE

P TYPE

These battery types provide excellent current discharge characteristics and are designed for rapid charging. They are most suitable for power tools, robot cleaners and high power high cycle applications.

FEATURES

- Excellent large current discharge characteristics
- Rapid charge-capable

APPLICATIONS

- Medical equipment
- Power tool Garden tool
- Robot cleaner
- Electric vehicle, etc.

MODEL NUMBER (EXAMPLE)

BK-300SCP

High rate discharge & rapid charge type

Diameter: SC

Multiply this by 10 to obtain the rated capacity

(some exceptions)

Nickel-Metal Hydride battery

Model number	Old model number	Dia- meter	Size	Nominal voltage (V)	Nominal capacity (mAh)			Total height (mm)	Weight (g)	IEC	Page
BK-260SCP*1	HHR-260SCP	SC	SC	1.2	2,450	2,700	23.0 +0/-1.0	43.0 +0/-1.5	55	HR23/43	48
BK-300SCP*1	HHR-300SCP	SC	SC	1.2	2.800	3.050	23.0 +0/-1.0	43.0 +0/-1.5	57	HR23/43	49

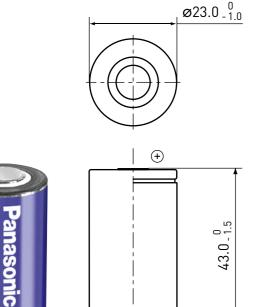


47 46 *1 For high power use application such as power tools.

BK-260SCP

HHR-260SCP (OLD)

DIMENSIONS (MM)

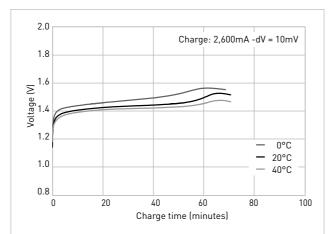


(-)

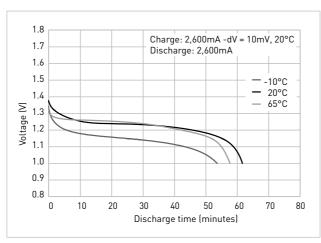
S	pecifications	BK-260SCP		
Di	iameter (mm)	23.0 +0/-1.0		
To	otal height (mm)	•	43.0 +0/-1.5	
A	pproximate weight (j)	55	
N	ominal voltage (V)		1.2	
		Typical capacity*2 (mAh)	2,700	
וט	ischarge capacity*1	Nominal capacity*3 (mAh)	2,450	
	pprox. internal impe ate (mΩ)	4		
0		Standard (mA x hrs.)	245 x 16	
U	harge	Rapid*4 (mA x hrs.)	2,600 x 1.2	
	Charra (9C)	Standard	0 to 45	
a	Charge (°C)	Rapid	0 to 40	
atur	Discharge (°C)		-10 to 65	
nper		<1 year	-20 to 35	
Ambient temperature	Storago (9C)	<6 months	-20 to 45	
	Storage (°C)	<1 month	-20 to 55	
		<1 week	-20 to 65	

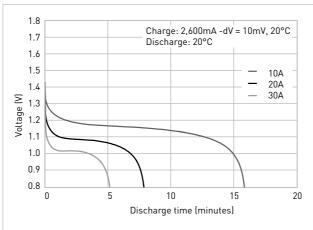
HIGH RATE DISCHARGE & RAPID CHARGE TYPE P TYPE SC SIZE (HR23/43)

TYPICAL CHARGE CHARACTERISTICS



TYPICAL DISCHARGE CHARACTERISTICS



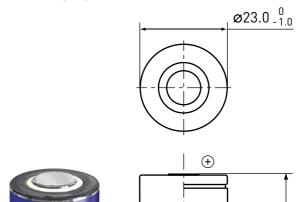


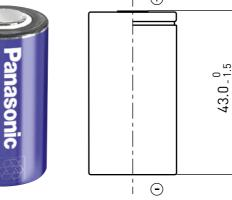
- *1 After charging at 0.1lt for 16 hours, discharging at 0.2lt.
- *2 Average capacity (mAh). For reference only.
- *3 Rated capacity (mAh).
- *4 Need specially designed control system. Please contact Panasonic for details.

BK-300SCP

HHR-300SCP (OLD)

DIMENSIONS (MM)

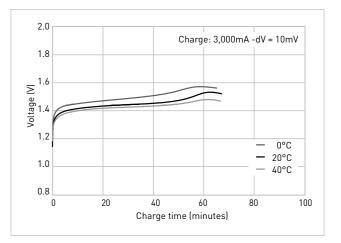




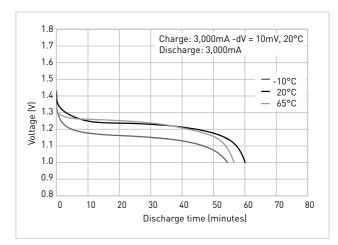
Sp	ecifications	BK-300SCP	
Di	ameter (mm)		23.0 +0/-1.0
То	tal height (mm)		43.0 +0/-1.5
Αp	proximate weight (g	1)	57
No	ominal voltage (V)		1.2
Discharge capacity*1		Typical capacity*2 (mAh)	3,050
		Nominal capacity*3 (mAh)	2,800
	pprox. internal imperate (mΩ)	4	
Ch	narge	Standard (mA x hrs.)	280 x 16
CI	iai ye	Rapid*4 (mA x hrs.)	3,000 x 1.2
	Charge (°C)	Standard	0 to 45
Ð	Charge (°C)	Rapid	0 to 40
atur	Discharge (°C)		-10 to 65
emper		<1 year	-20 to 35
Ambient ten	Storage (°C)	<6 months	-20 to 45
	Storage (C)	<1 month	-20 to 55
		<1 week	-20 to 65

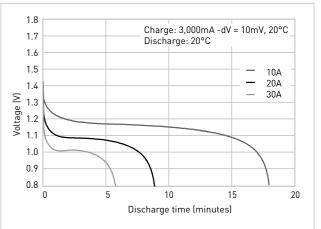
HIGH RATE DISCHARGE & RAPID CHARGE TYPE P TYPE SC SIZE (HR23/43)

TYPICAL CHARGE CHARACTERISTICS



TYPICAL DISCHARGE CHARACTERISTICS





- $^{*1}\,$ After charging at 0.1lt for 16 hours, discharging at 0.2lt.
- *2 Average capacity (mAh). For reference only.
- *3 Rated capacity (mAh).
- *4 Need specially designed control system. Please contact Panasonic for details.

Battery performance and cycle life are strongly affected by how they are used. In order to maximise battery safety, please consult Panasonic when determining charge/discharge specs, warning label contents and design. The data in this document are for descriptive purposes only and are not intended to make or imply any guarantee or warranty.

INFRASTRUCTURE FOR LONG LIFE TYPE

U TYPE

HR33/91 55

These very tough Ni-MH batteries offer a very long service life when using intermittent charging at high ambient temperature conditions. Moreover, these batteries are ideal as a replacement for standard Ni-Cd batteries. They are recommended for use in applications such as emergency lighting, servers, elevators, automated teller machines (ATM), solar powered devices and as a back-up for base stations.

FEATURES

- Expected lifetime is about 8 to 10 years
- Superior charge efficiency under high temperature conditions
- Available in various sizes
- Very long service life when using intermittent charging at high ambient temperature conditions
- Excellent low self discharge characteristics

APPLICATIONS

- Solar powered application
- Server
- UPS system
- Elevator
- Emergency light, etc.

33.0 +0/-1.0 | 91.0 +0/-2.5 | 245

MODEL NUMBER (EXAMPLE)

BK-1100FHU

BK-1100FHU

50

Infrastructure for long life High temperature & long life type Diameter: AAA, AA, A, F Multiply this by 10 to obtain the rated capacity (some exceptions) Nickel-Metal-Hydride battery

Old model Model Dia- Size Weight IEC Nominal Nominal Typical Diameter Total height Page number number meter voltage capacity capacity (mm) (V) (mAh) (mAh) BK-60AAAHU AAA AAA 1.2 500 550 10.5 +0/-0.7 | 44.5 +0/-1.5 | 12 HR11/45 51 BK-120AAHU ΑА AA 1.2 HR15/51 1,200 1,280 14.5 +0/-0.7 50.5 +0/-1.5 24 BK-220SCHU SC SC 1.2 2,200 2,300 23.0 +0/-1.0 43.0 +0/-1.5 52 HR23/43 BK-310CHU С 1.2 25.8 +0/-1.0 | 50.0 +0/-2.0 | 78 HR26/50 3,100 3,300

11,000

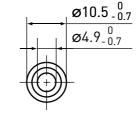
12,000

1.2



BK-60AAAHU

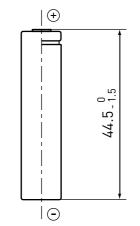
DIMENSIONS (MM)





Specifications

Diameter (mm)



BK-60AAAHU

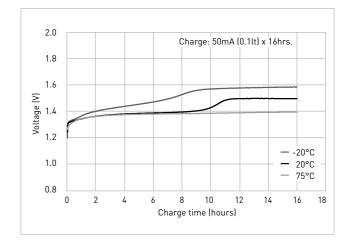
10.5 +0/-0.7

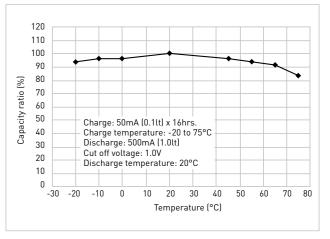
	То	tal height (mm)	44.5 +0/-1.0	
	Ap	proximate weight (g	12	
	No	ominal voltage (V)		1.2
	n:	scharge capacity*1	Typical capacity*2 (mAh)	550
		scriar ye capacity	Nominal capacity*3 (mAh)	500
		prox. internal impe ate (mΩ)	35	
			Standard (mA x hrs.)	50 x 16
	CL		Rapid*4 (mA x hrs.)	250 x 2.4
	Charge		Low rate (mA x hrs.)	25 x 32
			LOW rate (IIIA X III 5.)	17 x 48
			Low rate	-10 to 75
		Charge (°C)	Standard	-10 to 73
	e e		Rapid	-10 to 60
	atur	Discharge (°C)		-20 to 75
	mper		<1 year	-20 to 35
	Ambient temperature	Storage (°C)	<6 months	-20 to 45
bier	Storage (C)	<1 month	-20 to 55	
	An		<1 week	-20 to 65

INFRASTRUCTURE FOR LONG LIFE AAA SIZE (HR11/45)

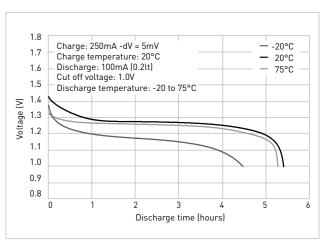
U TYPE

TYPICAL CHARGE CHARACTERISTICS





TYPICAL DISCHARGE CHARACTERISTICS



51

- *1 After charging at 0.1lt for 16 hours, discharging at 0.2lt.
- *2 Average capacity (mAh). For reference only.
- *3 Rated capacity (mAh).

Battery performance and cycle life are strongly affected by how they are used. In order to maximise battery safety, please consult Panasonic when determining charge/discharge specs, warning label contents and design. The data in this document are for descriptive purposes only and are not intended to

make or imply any guarantee or warranty.

 \supset

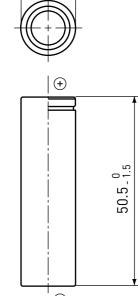
^{*4} Need specially designed control system. Please contact Panasonic for details.

BK-120AAHU

INFRASTRUCTURE FOR LONG LIFE AA SIZE (HR15/51)

U TYPE

DIMENSIONS (MM)

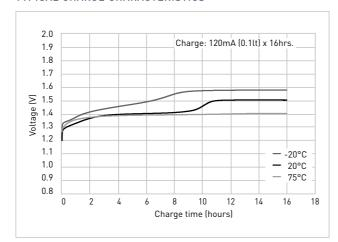


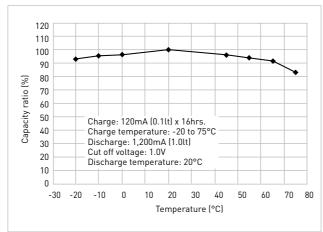
ø14.5 _{- 0.7}

	(±)	
Panasonic MANA		50.5_1.5
	•	
Specifications		BK-120AAHU

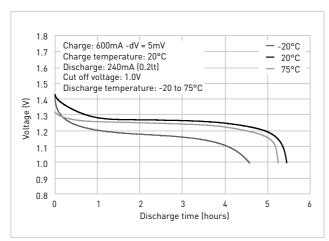
Specifications	BN-12UAAHU		
Diameter (mm)	14.5 +0/-0.7		
Total height (mm)	50.5 +0/-1.5		
Approximate weight (g	24		
Nominal voltage (V)	1.2		
Discharge capacity*1	Typical capacity*2 (mAh)	1,280	
Discharge capacity.	Nominal capacity*3 (mAh)	1,200	
Approx. internal imperstate (mΩ)	dance at 1,000Hz at charged	17	
	Standard (mA x hrs.)	120 x 16	
Channa	Rapid*4 (mA x hrs.)	600 x 2.4	
Charge	Low rate (mA x hrs.)	60 x 32	
		40 x 48	
	Low rate	-20 to 75	
Charge (°C)	Standard	-20 (0 /5	
o .	Rapid	-20 to 60	
Discharge (°C)		-20 to 75	
Discharge (°C)	<1 year	-20 to 35	
	<6 months	-20 to 45	
Storage (°C)	<1 month	-20 to 55	
A	<1 week	-20 to 65	

TYPICAL CHARGE CHARACTERISTICS





TYPICAL DISCHARGE CHARACTERISTICS



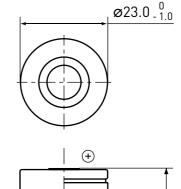
- $^{*1}\,$ After charging at 0.1lt for 16 hours, discharging at 0.2lt.
- *2 Average capacity (mAh). For reference only.
- *3 Rated capacity (mAh).
- *4 Need specially designed control system. Please contact Panasonic for details.

BK-220SCHU

INFRASTRUCTURE FOR LONG LIFE SC SIZE (HR23/43)

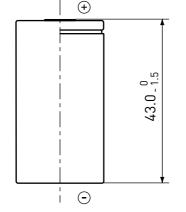
U TYPE







Specifications



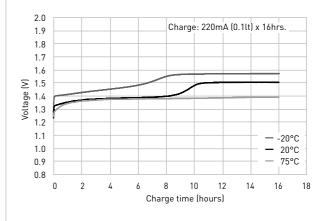
BK-220SCHU

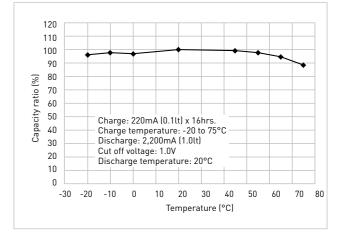
-20 to 55

-20 to 65

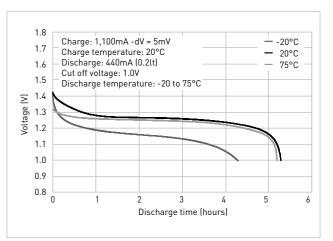
Diameter (mm)	23.0 +0/-1.0	
Total height (mm)	43.0 +0/-1.5	
Approximate weight (g	52	
Nominal voltage (V)	1.2	
Typical capacity*2		2,300
Discharge capacity*1	Nominal capacity*3 (mAh)	2,200
Approx. internal impe state (mΩ)	dance at 1,000Hz at charged	5
•	Standard (mA x hrs.)	220 x 16
0.1	Rapid*4 (mA x hrs.)	1,100 x 2.4
Charge	Low rate (mA x hrs.)	110 x 32
	Low rate (ma x nrs.)	73 x 48
Charge (°C)	Low rate Standard	-20 to 75
o)	Rapid	-20 to 60
Discharge (°C)		-20 to 75
Discharge (°C)	<1 year	-20 to 35
e (00)	<6 months	-20 to 45







TYPICAL DISCHARGE CHARACTERISTICS



<1 week *1 After charging at 0.1lt for 16 hours, discharging at 0.2lt.

<1 month

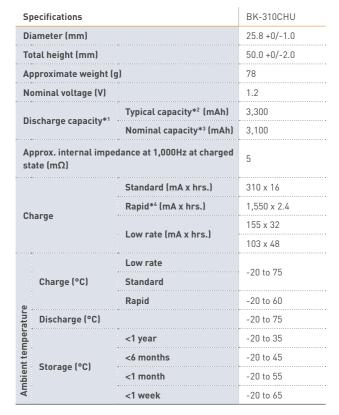
- *2 Average capacity (mAh). For reference only.
- *3 Rated capacity (mAh).

Storage (°C)

 \supset

*4 Need specially designed control system. Please contact Panasonic for details.

Ø25.8₋₁₀ **BK-310CHU** ø10.0 DIMENSIONS (MM) (+) **Panasonic** 50.

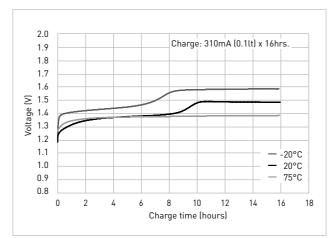


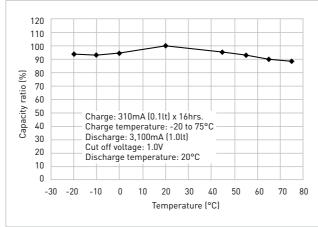
 \odot



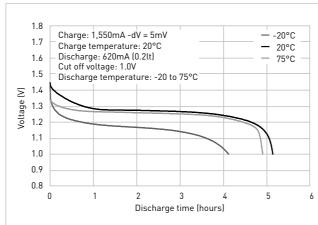
U TYPE

TYPICAL CHARGE CHARACTERISTICS



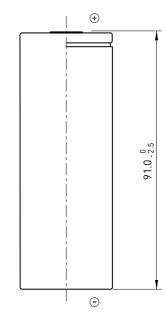


TYPICAL DISCHARGE CHARACTERISTICS



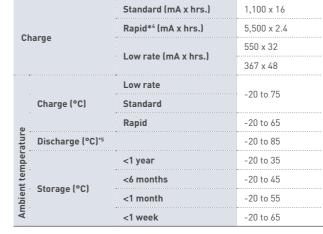
- *1 After charging at 0.1lt for 16 hours, discharging at 0.2lt.
- *2 Average capacity (mAh). For reference only.
- *3 Rated capacity (mAh).
- *4 Need specially designed control system. Please contact Panasonic for details.

BK-1100FHU DIMENSIONS (MM) anasonic



ø33.0_{-1.0}

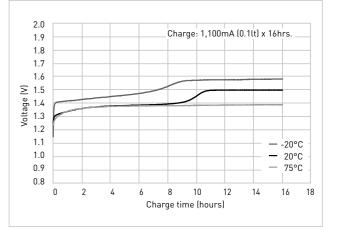
Specifications	BK-1100FHU	
Diameter (mm)	33.0 +0/-1.0	
Total height (mm)		91.0 +0/-2.5
Approximate weight (g	j)	250
Nominal voltage (V)	1.2	
Discharge capacity*1	Typical capacity*2 (mAh)	12,000
	Nominal capacity*3 (mAh)	11,000
Approx. internal imperstate ($m\Omega$)	5	
	Standard (mA x hrs.)	1,100 x 16
Charre	Rapid*4 (mA x hrs.)	5,500 x 2.4
Charge	1 1 1 1 1	550 x 32

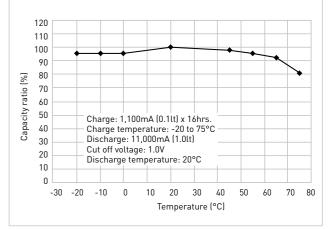


INFRASTRUCTURE FOR LONG LIFE F SIZE

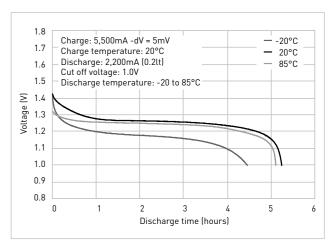
U TYPE

TYPICAL CHARGE CHARACTERISTICS





TYPICAL DISCHARGE CHARACTERISTICS



- *1 After charging at 0.1lt for 16 hours, discharging at 0.2lt.
- *2 Average capacity (mAh). For reference only.
- *3 Rated capacity (mAh).

 \supset

*4 Need specially designed control system. Please contact Panasonic for details.

W TYPE

This new Panasonic Ni-MH battery series is particulary designed for e-call systems. The long life reliability and the high discharge capability make these batteries ideal for these demanding applications. On the top our new batteries are eco-friendly designed and non-flammable.

FEATURES

- Excellent low temperature discharge performance
- Provides high safety battery pack
- Complies with automotive standard production (IATF, VDA6.3)

APPLICATIONS

- E-call
- ADAS back-up
- Low temperature data logger

MODEL NUMBER (EXAMPLE)

BK-60AAAWS

Automotive backup type Diameter: AAA, AA Multiply this by 10 to obtain the rated capacity (some exceptions) Nickel-Metal Hydride battery

Model number	Old model number	Dia- meter	Size	Nominal voltage (V)	Nominal capacity (mAh)	Typical capacity (mAh)	Diameter (mm)	Total height (mm)	Weight (g)	IEC	Page
BK-60AAAWS	-	AAA	AAA	1.2	500	550	10.5 +0/-0.7	44.5 +0/-1.5	11	HR11/45	57
BK-120AAWS	_	AA	AA	1.2	1,100	1,180	14.5 +0/-0.7	50.5 +0/-1.5	24	HR15/51	58

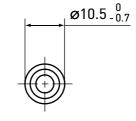


BK-60AAAWS

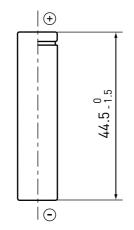
WIDE TEMPERATURE TYPE AAA SIZE (HR11/45)

W TYPE

DIMENSIONS (MM)

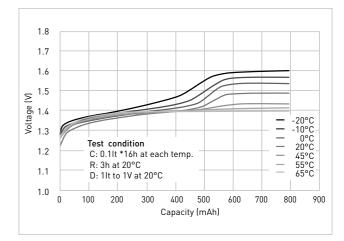




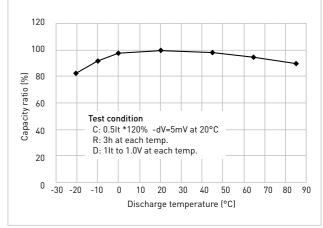


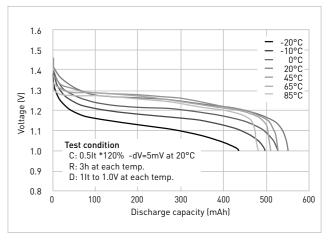
Specifications	BK-60AAAWS	
Diameter (mm)	10.5 +0/-0.7	
Total height (mm)	44.5 +0/-1.5	
Approximate weight (11	
Nominal voltage (V)	1.2	
Dib18-+1	Typical capacity*2 (mAh)	550
Discharge capacity*1	Nominal capacity*3 (mAh)	500
Approx. internal impe at 1,000Hz at charged	25	
Standard (mA x hrs.)		50 x 16
Charge	Rapid*3 (mA x hrs.)	250 x 2.4
Charge (°C)	Standard	-20 to 60
Citarge (*C)	Rapid	-20 to 45
Discharge (°C)	Recommended	-20 to 60
Discharge (*C)	Possible*4	-30 to 85
2	<1 year	-40 to 35
Storage (°C)	<6 months	-40 to 45
Storage (°C)	<1 month	-40 to 55
ŧ .	<1 week	-40 to 85

TYPICAL CHARGE CHARACTERISTICS



TYPICAL DISCHARGE CHARACTERISTICS





- *1 After charging at 0.1lt for 16 hours, discharging at 0.2lt.
- *2 Average capacity (mAh). For reference only.
- *3 Need specially designed control system. Please contact Panasonic for details.
- *3 It depoends on usage conditions. Please contact Panasonic.

Battery performance and cycle life are strongly affected by how they are used. In order to maximise battery safety, please consult Panasonic when determining charge/discharge specs, warning label contents and design. The data in this document are for descriptive purposes only and are not intended to make or imply any guarantee or warranty.

AUTOMOTIVE BACKUP TYPE

Panasonic



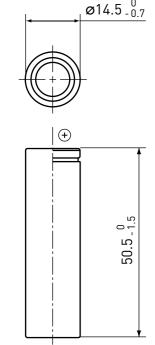
BK-120AAWS

AA SIZE (HR15/51)

W TYPE

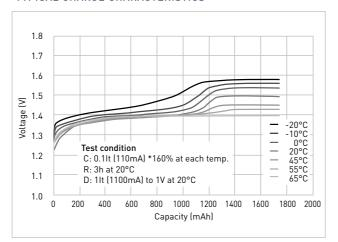
DIMENSIONS (MM)

Panasonic

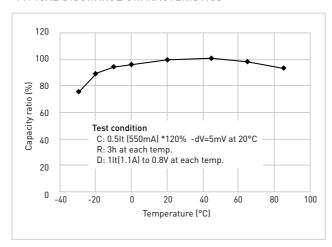


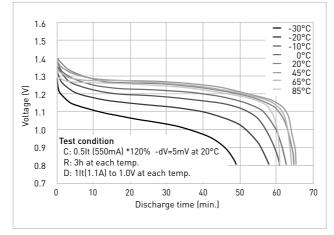
Sp	ecifications	BK-120AAWS				
Di	ameter (mm)	14.5 +0/-0.7				
To	tal height (mm)		50.5 +0/-1.5			
A	pproximate weight (g	24				
N	ominal voltage (V)		1.2			
D:	scharge capacity*1	1,180				
וט	scriarge capacity **	Nominal capacity (min.)	1,100			
	oprox. internal impe 1,000Hz at charged	20				
01		110 x 16				
Charge		Rapid*³ (mA x hrs.)	550 x 2.4			
	Charge (9C)	Standard	-20 to 60			
	Charge (°C)	Rapid	-20 to 45			
a	Discharge (°C)	Recommended	-30 to 60			
atur		Possible*4	-40 to 85			
Ambient temperature	Storage (°C)	<1 year	-40 to 35			
		<6 months	-40 to 45			
bien		<1 month	-40 to 55			
Am		<1 week	-40 to 85			

TYPICAL CHARGE CHARACTERISTICS



TYPICAL DISCHARGE CHARACTERISTICS





- $^{*1}\,$ After charging at 0.1lt for 16 hours, discharging at 0.2lt.
- *2 Average capacity (mAh). For reference only.
- *3 Need specially designed control system. Please contact Panasonic for details.
- *3 It depoends on usage conditions. Please contact Panasonic.

STRUCTURAL-RELATED ITEMS

Active material

The electro-chemical materials of the electrodes. In rechargeable Ni-MH battery, Nickel-hydroxide is the active material of the positive electrode and hydrogen absorbing alloy is the active material of the negative electrode.

Cell

Each of the individual batteries which comprise a rechargeable battery.

Electrolyte

The medium through which ions are conducted during the electro-chemical reaction inside a rechargeable battery. In rechargeable Ni-MH battery, a potassium hydroxide water solution is generally used as the electrolyte.

Hydrogen absorbing alloy

Alloy which can absorb/release hydrogen reversibly. AB_5 or AB_2 type alloy is used for batteries. (MmNi $_5$) AB_5 type is employed in Panasonic's products.

Negative electrode

The electrode that has a lower electrical potential than the positive electrode to which electrical current flows from the external circuit during the discharge of a storage battery.

Nickel Oxyhydroxide

Expressed in chemical notation as NiOOH, this indicates that the positive electrode material of the Ni-MH battery is in a charged state. When in the discharged state, the positive electrode material becomes Nickel hydroxide, or Ni(OH)₂.

Pasted type electrode plate

An electrode plate made by applying the active material (hydrogen absorbing compound) in a paste form onto a Nickel-plated steel porous plate. Used as the negative electrode.

Positive electrode

The positive electrode that has a higher electrical potential than the negative electrode from which electrical current flows to the external circuit during the discharge of a rechargeable battery.

Safety vent

≥

Functions to release the gas when the internal pressure exceeds a predetermined level. In addition to preventing the absorption of external air into the rechargeable battery, this vent also prevents the rupture of the rechargeable battery that would result from the increase in the internal pressure caused by the generation of gas during charge or at other times.

Separator

A porous or micro-porous thin plate, cloth, bar or frame which is inserted as a spacer between the positive and negative electrode plates for the purpose of preventing short-circuits. The separator must be non-oxidizing, resistant to chemicals, and be an electrical insulator, and it must not obstruct in any way the ionic conduction or diffusion of the electrolyte. The separator also functions to retain the electrolyte.

ELECTRICAL-RELATED ITEMS

Capacity

The electrical capacity of a rechargeable battery. Normally used to mean the capacity as measured in ampere-hours. Indicated in units of Ah (ampere-hours) or C (coulombs).

Charge efficiency

A general term meaning either ampere-hour efficiency or watt-hour efficiency. More commonly used to mean ampere-hour efficiency.

Charge level

The amount of electricity used for charge. For constant current charge, it is the product of multiplying the current value by the charge time. Measured in units of amperehours (Ah).

C (Coulomb)

Used to express the amount of the charge or discharge current. Expressed by attaching the current units to a numerical multiple that represents the rated capacity of the battery. The charge and discharge current are generally expressed using a C multiple. For example, for a battery having a rated capacity of 1,500mAh:

0.1ltmA = 0.1 x 1,500 = 150mA 0.2ltmA = 0.2 x 1,500 = 300mA

Cut-off discharge voltage

The voltage that indicates the limit at which discharge is completed. In practical use, this voltage is the limit to which the battery can be used.

Electrolyte leakage

The penetration of the electrolyte to the outside of the battery.

Fnergy density

The amount of energy that can be obtained per unit weight or per unit volume of a rechargeable battery. Unit: wh/kg, wh/l.

Excessive discharge

The discharge of a rechargeable battery to lower than the specified cut-off discharge voltage may cause negative Alkaline storage battery impact.

High rate discharge

Discharge at a relatively large current with respect to the battery capacity. Also called high efficiency discharge and high-current discharge.

Nominal voltage

The voltage used to indicate the battery voltage. Generally a value slightly lower than the electromotive force is used. For example, the nominal voltage of rechargeable Ni-MH batteries is 1.2V per cell.

Open circuit voltage

The voltage of a battery when that battery is electrically cut-off from the external circuit.

Overcharge current

Charge after the fully charged state has been reached. In a rechargeable battery that requires water replenishment, the electrolysis of the water causes a sharp decrease in the amount of electrolyte. Generally, the overcharge of a rechargeable battery will shorten the battery's cycle life.

Rapid charge

Charge quickly using a large current.

Rated capacity

The standard value for the amount of electricity which can be obtained from the battery in a fully charged state at the specified temperature, discharge current, and cut-off discharge voltage. Measured in units of ampere-hours (Ah). Note that CN is used as a symbol to express the rated capacity at a rate of N hours.

Reverse charge

Charge with the polarities reversed. If the polarities are reversed, all of the electrical energy will be used to generate gas.

Self-discharge

A decrease in the capacity of a rechargeable battery without any discharge of current to the external circuit.

OTHER TERMS

A storage battery that uses an Alkaline water solution as its electrolyte. Generally refers to Ni-MH batteries.

A method of use in which charge and discharge are repeated over and over again.

IEC standards

The standards established by the International Electrotechnical Commission (IEC).

Our Panasonic batteries are in compliance with the following standards: IEC61951-2, IEC45014, IEC62133

Please contact Panasonic in order to get more details.

FIND THE RIGHT CONTACT

United Kingdom/Ireland

Panasonic Industry Europe GmbH Maxis 2, Western Road Bracknell Berkshire RG12 1RT, England

Phone: +44 1344 853260

Panasonic Industry Italy (PIIT)

Viale dell' Innovazione 3 20126 Milano, Italy Phone: +39 02 6788-1

Spain/Portugal

Panasonic Industry Europe GmbH Sucursal en España Parque Empresarial @ Sant Cugat, Via Augusta 15-25 Edificio B2 Planta 4 Oficina 17 08174 Sant Cugat del Valles Barcelona, Spain

Phone: +34 93 504 30 10

France

Panasonic Industry Europe GmbH

10, rue des petits ruisseaux 91370 Verrières-le-Buisson, France

Phone: +33 1 60135762

Germany (all other European countries)

Panasonic Industry Europe GmbH Winsbergring 15 22525 Hamburg, Germany

Phone: +4940 8549-6373



YouTube Channel

Please find a comprehensive selection of Panasonic battery videos at our YouTube Channel.

https://www.youtube.com/user/panasoniceubatteries



E-mail and website for all European countries

battery-solutions@eu.panasonic.com https://industry.panasonic.eu



Panasonic ENERGY

Printed in Germany 2023 © Panasonic Energy Co., Ltd.

Notice to Readers

It is the responsibility of each user to ensure that every battery application is adequately designed safe and compatible with all conditions encountered during use, and in conformance with existing standards and requirements. This literature contains information concerning cells and batteries manufactured by Panasonic Energy Co., Ltd. This information is descriptive only and is not intended to make or imply any representation, guarantee or warranty with respect to any cells and batteries. Cell and battery designs are subject to modification without notice.